
OMEGAAlpes Documentation

Release 0.0.1

B. DELINCHANT, S. HODENCQ, Y. MARECHAL, L. MORRIET, C. PA

Mar 23, 2020

Contents

| | | |
|----------|----------------------------------|-----------|
| 1 | Introduction to OMEGAlpes | 1 |
| 2 | Contents | 3 |
| 3 | Acknowledgments | 59 |
| | Python Module Index | 61 |
| | Index | 63 |

CHAPTER 1

Introduction to OMEGAAlpes

OMEGAAlpes stands for Generation of Optimization Models As Linear Programming for Energy Systems. It aims to be an energy systems modelling tool for linear optimisation (LP, MILP). It is currently based on the LP modeler PuLP.

It is an Open Source project located on GitLab at [OMEGAAlpes Gitlab](#)

2.1 OMEGAlpes Installation

- *Install OMEGAlpes*
- *Other installation requirements*
- *Install OMEGAlpes as a developer*

2.1.1 Install OMEGAlpes

Do not hesitate to listen to a really nice music to be sure... it's going to work!

Python 3.6.0

Please use Python 3.6.0 for the project interpreter: [Python 3.6](#)

pip install omegalpes

Please install OMEGAlpes Lib with pip using on of the following the command prompt:

- **If you are admin on Windows or working on a virtual environment:**

```
pip install omegalpes
```

- **If you want a local installation or you are not admin:**

```
pip install --user omegalpes
```

- **If you are admin on Linux:**

```
sudo pip install omegAlpes
```

Then, you can download (or clone) the OMEGAAlpes Examples folder (repository) at : [OMEGAAlpes Examples](#) Make shure that the name of the examples folder is: “omegalpes_examples”.

Launch the examples (with Pycharm for instance) to understand how the OMEGAAlpes Lib works. Remember that the examples are presented at : [OMEGAAlpes Examples Documentation](#)

Enjoy your time using OMEGAAlpes !

2.1.2 Other installation requirements

If the music was enough catchy, the following libraries should be already installed. If not, increase the volume and install the following libraries with the help below.

- **PuLP >= 1.6.10**

PuLP is an LP modeler written in python. PuLP can generate MPS or LP files and call GLPK, COIN CLP/CBC, CPLEX, and GUROBI to solve linear problems : [PuLP](#)

- **Matplotlib >= 2.2.2**

Matplotlib is a Python 2D plotting library : [Matplotlib](#)

- **Numpy >= 1.14.2**

NumPy is the fundamental package needed for scientific computing with Python. [Numpy](#)

- **Pandas >= 0.22.0**

Pandas is a Python package providing fast, flexible, and expressive data structures designed to make working with “relational” or “labeled” data both easy and intuitive. [Pandas](#)

— **Command lover** —

```
pip install <library_name>==version
```

If required, the command to upgrade the library is

```
pip install --upgrade <library_name>
```

— **Pycharm lover** —

Install automatically the library using pip with Pycharm on “File”, “settings...”, “Project Interpreter”, “+”, and choosing the required library

2.1.3 Install OMEGAAlpes as a developer

Installation as a developer and local branch creation

Absolute silence, keep calm and stay focus... you can do it! :<https://www.youtube.com/watch?v=g4mHPeMGTJM>

1. Create a new folder in the suitable path, name it as you wish for instance : OMEGAAlpes
2. Clone the OMEGAAlpes library repository

— **Command lover** —

```
git clone https://gricad-gitlab.univ-grenoble-alpes.fr/omegalpes/  
↪omegalpes.git
```


— Pycharm lover —

Open Pycharm

On the Pycharm window, click on “Check out from version control” then choose “Git”.

A “clone repository” window open.

Copy the following link into the URL corresponding area:

<https://gricad-gitlab.univ-grenoble-alpes.fr/omegalpes/omegalpes.git>

Copy the path of the new folder created just before.

Test if the connection to the git works and if it works click on “Clone”.

Once OMEGAAlpes is cloned, you must be able to see the full OMEGAAlpes library on Pycharm or on another development environment.

If the connection does not work and if you are working with local protected network, please try again with the wifi.

3. First, choose or change your project interpreter

— Pycharm lover —

Click on the yellow warning link or go to “File”, “settings...”, “Project Interpreter”

You can:

- either select the “Python 3.6” project interpreter but you may change the version of some library that you could use for another application.
- either create a virtual environment in order to avoid this problem (recommended).

Click on the star wheel near the project interpreter box.

Click on “add...”.

Select “New environment” if it not selected.

The location is pre-filled, if not fill it with the path of the folder as folder_path/venv

Select “Python 3.6” as your base interpreter

Then click on “Ok”

4. You can install the library on developing mode using the following command in command prompt once your are located it on the former folder. If you are calling OMEGAAlpes library in another project, the following command enables you to refer to the OMEGAAlpes library you are developing:

```
python setup.py develop
```

5. If it is not already done, install the library requirements.

— Command lover —

```
pip install <library_name>
```

If required, the command to upgrade the library is

```
pip install --upgrade <library_name>
```

— **Pycharm lover** —

You should still have a yellow warning. You can:

- install automatically the libraries clicking on the yellow bar.
- install automatically the library using pip with Pycharm on “File”, “settings...”, “Project Interpreter”, “+”, and choose the required library as indicated in the Library Installation Requirements part.

6. Finally, you can create your own local development branch.

— **Command lover** —

```
git branch <branch_name>
```

— **Pycharm lover** —

By default you are on a local branch named master.

Click on “Git: master” located on the bottom write of Pycharm

Select “+ New Branch”

Name the branch as you convenience for instance “dev_your_name”

7. Do not forget to “rebase” regularly to update your version of the library.

— **Command lover** —

```
git rebase origin
```

— **Pycharm lover** —

To do so, click on your branch name on the bottom write of the Pycharm window select “Origin/master” and click on “Rebase current onto selected”

If you want to have access to examples and study cases, download (or clone) the OMEGAAlpes Examples folder (repository) from : [OMEGAAlpes Examples](#) . Make shure that the name of the examples folder is: “omegalpes_examples”. Remember that the examples are presented at : [OMEGAAlpes Examples Documentation](#)

Enjoy your time developing OMEGAAlpes!

2.2 OMEGAAlpes Structure

A detailed presentation of OMEGAAlpes in the PhD report of Camille Pajot is available in French here: ‘[OMEGAAlpes Outil d’aide à la décision pour une planification énergétique multi-fluides optimale à l’échelle des quartiers](#)’_

The models are bases on **general**, **energy** and **actor** classes. The structure of the library is described on the following class diagram:

The energy units are detailed in the energy package

2.2.1 energy package

The energy package gathers the energy units, poles and nodes modules:

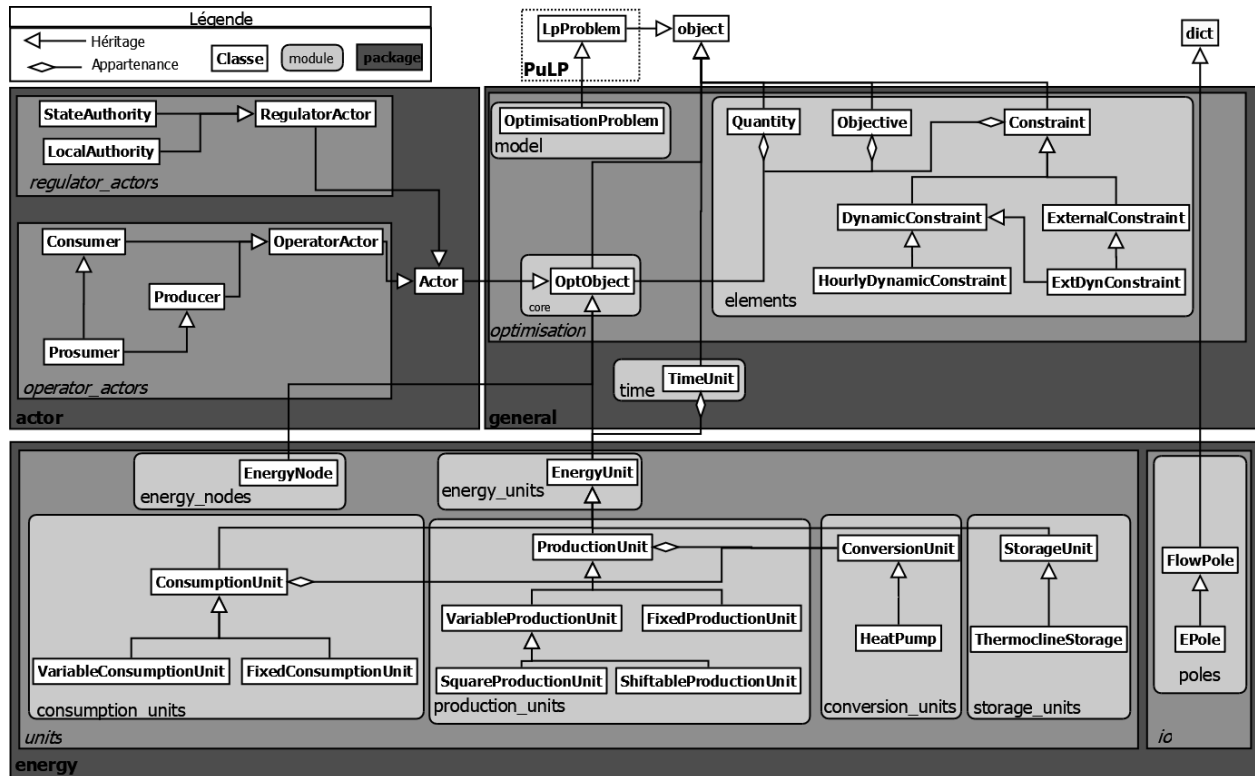


Fig. 1: Figure: OMEGAAlpes class diagram

- *Energy_units module*
- *Consumption_units module*
- *Production_units module*
- *Conversion_units module*
- *Storage_units module*
- *Reversible_units module*
- *Energy_nodes module*
- *Thermal Building module*
- *Exergy module*
- *Poles module*

The energy units inherit from the *EnergyUnit* object which itself inherit from the *Unit* object.

Energy_units module

This module defines the energy units of OMEGAAlpes. The production, consumption and storage unit will inherit from it.

The energy_units module defines the basic attributes and methods of an energy unit in OMEGAAlpes.

The class `EnergyUnit` includes the following attributes and quantities:

- `p` : instantaneous power of the energy unit (kW)
- `p_min` : minimal power (kW)
- `p_max` : maximal power (kW)
- `e_tot` : total energy during the time period (kWh)
- `e_min` : minimal energy of the unit (kWh)
- `e_max` : maximal energy of the unit (kWh)
- `u` : binary describing if the unit is operating or not at `t` (delivering or consuming `P`)

This module also includes the classes: - `FixedEnergyUnit`: energy unit with a fixed power profile

- `VariableEnergyUnit`: energy unit with a variable power profile
- `SquareEnergyUnit`: energy unit with a defined square power profile,

inheriting from `VariableEnergyUnit`.

- `ShiftableEnergyUnit`: energy unit with a power profile that can be time shifted , inheriting from `VariableEnergyUnit`.

- `TriangleEnergyUnit`: energy unit with a defined triangular power profile, inheriting from `VariableEnergyUnit`.

- `SawtoothEnergyUnit`: energy unit with a defined sawtooth power profile, inheriting from `VariableEnergyUnit`.

- `SeveralEnergyUnit`: Energy unit based on a fixed power curve enabling to multiply several times (`nb_unit`) the same power curve.
- `AssemblyUnit`: assembly units have at least a production unit

and a consumption unit and they are using one or several energy types. It can also integrate reversible energy units. It inherits from `OptObject` and it is the parent class of `ConversionUnit` and `ReversibleUnit`.

```
class omegalpes.energy.units.energy_units.AssemblyUnit (time, name,  
                                                    prod_units=None,  
                                                    cons_units=None,  
                                                    rev_units=None, ver-  
                                                    bose=True)
```

Bases: `omegalpes.general.optimisation.core.OptObject`

Description

Simple Assembly unit: assembly units have at least a production unit

and a consumption unit and they are using one or several energy types. It can also integrate reversible energy units. It inherits from `OptObject` and it is the parent class of `ConversionUnit` and `ReversibleUnit`.

Attributes

- `time`: `TimeUnit` describing the studied time period
- `prod_units`: list of the production units in the assembly unit.
- `cons_units`: list of the consumption units in the assembly unit.
- `rev_units`: list of the reversible units in the assembly unit.
- `poles`: dictionary of the poles of the assembly unit

minimize_exergy_destruction (*weight=1*)

This is the main objective of any exergetic optimization.

```
class omegalpes.energy.units.energy_units.EnergyUnit (time,                                name,
                                                    flow_direction='in',
                                                    p=None,    p_min=-10000.0,
                                                    p_max=10000.0,    e_min=-
                                                    1000000.0, e_max=1000000.0,
                                                    starting_cost=None,
                                                    operating_cost=None,
                                                    min_time_on=None,
                                                    min_time_off=None,
                                                    max_ramp_up=None,
                                                    max_ramp_down=None,
                                                    co2_out=None,                                avail-
                                                    ability_hours=None,
                                                    energy_type=None,
                                                    no_warn=True,                                ver-
                                                    bose=True)
```

Bases: *omegalpes.general.optimisation.core.OptObject*

Description

Module dedicated to the parent class (EnergyUnit) of :

- production units
- consumption units
- storage units

add_availability (*av_hours: int*)

Add a number of hours of availability of the energy unit during the study period

Parameters **av_hours** – int: number of hours of availability of the energy unit during the study period

add_co2_emissions (*co2_out: float*)

Add an CO2 emissions associated to the energy unit based on the value co2_out. For each time step the energy unit is running the co2_out value is multiplied by the power production or consumption and added to the co2_emissions of the energy unit.

Parameters **co2_out** – float: co2 emissions corresponding to the operation of the energy unit.
To be multiplied by the power at each time step

add_max_ramp_down (*max_ramp_down: float*)

Add a maximal ramp value between two consecutive power values decreasing

Parameters **max_ramp_down** – float: maximal ramp value between two consecutive power values decreasing

add_max_ramp_up (*max_ramp_up: float*)

Add a maximal ramp value between two consecutive power values increasing

Parameters **max_ramp_up** – float: maximal ramp value between two consecutive power values increasing

add_min_time_off (*min_time_off: float*)

Add a minimal time during which the energy unit has to remain off once it is switched off

Parameters **min_time_off** – float: minimal time during which the energy unit has to remain off once it is switched off

add_min_time_on (*min_time_on: float*)

Add a minimal time during which the energy unit should function once it is started-up

Parameters **min_time_on** – float: minimal time during which the energy unit should function once it is started-up

add_operating_cost (*operating_cost: float*)

Add an operating cost associated to the energy unit based on the value `operating_cost`. For each time step the energy unit is running the `operating_cost` value is multiplied by the power production or consumption and added to the `operating_costs`.

Parameters **operating_cost** – float: cost corresponding operation of the energy unit. To be multiplied by the power at each time step

add_operating_time_range (*operating_time_range=[[<class 'int'>, <class 'int'>]]*)

DEPRECATED : please use `set_operating_time_range` Add a range of hours during which the energy unit can be operated

example: `[[10, 12], [14, 17]]`

Parameters **operating_time_range** – [[first hour of functioning : int, hour to stop (not in functioning): int]]

add_starting_cost (*start_cost: float*)

Add a starting cost associated to the energy unit based on the value `start_cost`. Each time the energy unit is starting (or restarting)

i.e. not functioning time t and functioning time $t+1$ (When `start_up[t+1] = 1` corresponding to `u[t] = 0` and `u[t+1] = 1`)

the `start_cost` value is added to the `starting_costs`.

Parameters **start_cost** – float: cost corresponding to the start-up of the energy unit

minimize_co2_emissions (*weight=1*)

Objective to minimize the co2 emissions of the energy unit

Parameters **weight** – Weight coefficient for the objective

minimize_costs (*weight=1*)

Objective to minimize the costs (starting and operating costs)

Parameters **weight** – Weight coefficient for the objective

minimize_energy (*weight=1*)

Objective to minimize the energy of the energy unit

Parameters **weight** – Weight coefficient for the objective

minimize_exergy (*energy_unit=None, weight=1*)

Alternate objective of exergy optimization that may be interesting in some cases.

minimize_exergy_destruction (*weight=1*)

This is the main objective of any exergetic optimization.

minimize_operating_cost (*weight=1*)

Objective to minimize the operating costs

Parameters **weight** – Weight coefficient for the objective

minimize_starting_cost (*weight=1*)

Objective to minimize the starting costs

Parameters **weight** – Weight coefficient for the objective

minimize_time_of_use (*weight=1*)

Objective to minimize the time of running of the energy unit

Parameters *weight* – Weight coefficient for the objective

set_energy_limits_on_time_period (*e_min=0, e_max=None, start='YYYY-MM-DD HH:MM:SS', end='YYYY-MM-DD HH:MM:SS', period_index=None*)

Add an energy limit during a defined time period

Parameters

- **e_min** – Minimal energy set during the time period (int or float)
- **e_max** – Maximal energy set during the time period (int or float)
- **start** – Date of start of the time period YYYY-MM-DD HH:MM:SS (str)
- **end** – Date of end of the time period YYYY-MM-DD HH:MM:SS (str)

set_operating_time_range (*operating_time_range=[[<class 'str'>, <class 'str'>]]*)

Add a range of hours during which the energy unit can be operated. The final time should be greater than the initial time within a time range, except when the final time is '00:00'.

example: `set_operating_time_range([['10:00', '12:00'], ['14:00', '17:00']])`

Parameters *operating_time_range* – list of lists of strings in the format

HH:MM [[first hour operating: str, hour to stop (not operating): str], [second hour operating: str, hour to stop (not operating): str], etc]

```
class omegalpes.energy.units.energy_units.FixedEnergyUnit (time, name: str, p: list,  

flow_direction='in',  

starting_cost=None,  

operating_cost=None,  

co2_out=None, en-  

ergy_type=None,  

verbose=True)
```

Bases: `omegalpes.energy.units.energy_units.EnergyUnit`

Description

Energy unit with a fixed power profile.

Attributes

- *p* : instantaneous power known by advance (kW)
- *energy_type* : type of energy ('Electrical', 'Heat', ...)

```
class omegalpes.energy.units.energy_units.SawtoothEnergyUnit (time, name,  

flow_direction,  

p_peak, p_low,  

alpha_peak,  

t_triangle,  

t_sawtooth,  

mandat-  

tory=True, start-  

ing_cost=None,  

operat-  

ing_cost=None,  

co2_out=None, en-  

ergy_type=None,  

verbose=True)
```

Bases: *omegalpes.energy.units.energy_units.ShiftableEnergyUnit*

```
class omegalpes.energy.units.energy_units.SeveralEnergyUnit (time,          name,
                                                             fixed_power,
                                                             p_min=1e-05,
                                                             p_max=100000.0,
                                                             imaginary=False,
                                                             e_min=0,
                                                             e_max=1000000.0,
                                                             nb_unit_min=0,
                                                             nb_unit_max=None,
                                                             flow_direction='in',
                                                             starting_cost=None,
                                                             operat-
                                                             ing_cost=None,
                                                             max_ramp_up=None,
                                                             max_ramp_down=None,
                                                             co2_out=None,  en-
                                                             ergy_type=None,
                                                             verbose=True,
                                                             no_warn=True)
```

Bases: *omegalpes.energy.units.energy_units.VariableEnergyUnit*

Description

Energy unit based on a fixed power curve enabling to multiply several times (nb_unit) the same power curve.

Be careful, if imaginary == True, the solution may be imaginary as nb_unit can be continuous. The accurate number of the power unit should be calculated later

Attributes

- fixed_power : fixed power curve

```
class omegalpes.energy.units.energy_units.ShiftableEnergyUnit (time, name: str,
                                                             flow_direction,
                                                             power_values:
                                                             list,          manda-
                                                             tory=True,
                                                             co2_out=None,
                                                             start-
                                                             ing_cost=None,
                                                             operat-
                                                             ing_cost=None,
                                                             en-
                                                             ergy_type=None,
                                                             verbose=True)
```

Bases: *omegalpes.energy.units.energy_units.VariableEnergyUnit*

Description

EnergyUnit with shiftable power profile.

Attributes

- power_values : power profile to shift (kW)
- mandatory : indicates if the power is mandatory (True) or not (False)
- starting_cost : cost of the starting of the EnergyUnit

- `operating_cost` : cost of the operation (€/kW)
- `energy_type` : type of energy ('Electrical', 'Heat', ...)

```
class omegalpes.energy.units.energy_units.SquareEnergyUnit (time, name,
                                                             p_square, n_square,
                                                             t_between_sq,
                                                             t_square=1,
                                                             flow_direction='in',
                                                             starting_cost=None,
                                                             operating_cost=None,
                                                             co2_out=None, en-
                                                             ergy_type=None,
                                                             verbose=True,
                                                             no_warn=True)
```

Bases: `omegalpes.energy.units.energy_units.VariableEnergyUnit`

```
class omegalpes.energy.units.energy_units.TriangleEnergyUnit (time, name,
                                                                flow_direction,
                                                                p_peak, al-
                                                                pha_peak,
                                                                t_triangle:
                                                                list, manda-
                                                                tory=True, start-
                                                                ing_cost=None,
                                                                operat-
                                                                ing_cost=None,
                                                                co2_out=None, en-
                                                                ergy_type=None,
                                                                verbose=True)
```

Bases: `omegalpes.energy.units.energy_units.ShiftableEnergyUnit`

```
class omegalpes.energy.units.energy_units.VariableEnergyUnit (time, name,
                                                                flow_direction='in',
                                                                p_min=-10000.0,
                                                                p_max=10000.0,
                                                                e_min=-
                                                                1000000.0,
                                                                e_max=1000000.0,
                                                                start-
                                                                ing_cost=None,
                                                                operat-
                                                                ing_cost=None,
                                                                min_time_on=None,
                                                                min_time_off=None,
                                                                max_ramp_up=None,
                                                                max_ramp_down=None,
                                                                co2_out=None,
                                                                availabil-
                                                                ity_hours=None,
                                                                en-
                                                                ergy_type=None,
                                                                verbose=True,
                                                                no_warn=True)
```

Bases: `omegalpes.energy.units.energy_units.EnergyUnit`

Consumption_units module

This module defines the consumption units

The consumption_units module defines various classes of consumption units, from generic to specific ones.

It includes :

- ConsumptionUnit : simple consumption unit. It inherits from EnergyUnit, its power flow direction is always 'in'.
- 3 Objectives are also available :
- minimize consumption,
 - maximize consumption,
 - minimize consumption costs.
- FixedConsumptionUnit : consumption with a fixed load profile. It inherits from ConsumptionUnit.
 - VariableConsumptionUnit : consumption unit allowing for a variation of power between p_min et p_max. It inherits from ConsumptionUnit.

And also :

- SeveralConsumptionUnit: Consumption unit based on a fixed consumption curve enabling to multiply several times (nb_unit) the same consumption profile
- SeveralImaginaryConsumptionUnit: Consumption unit based on a fixed consumption curve enabling to multiply several times (nb_unit) the same consumption profile. Be careful, the solution may be imaginary as nb_unit can be continuous. The accurate number of the Consumption units should be calculated later
- SquareConsumptionUnit: Consumption unit with a fixed value and fixed duration.
- ShiftableConsumptionUnit: Consumption unit with shiftable consumption profile.

```
class omegalpes.energy.units.consumption_units.ConsumptionUnit (time,      name,
                                                                p=None,
                                                                p_min=1e-05,
                                                                p_max=100000.0,
                                                                e_min=0,
                                                                e_max=1000000.0,
                                                                co2_out=None,
                                                                start-
                                                                ing_cost=None,
                                                                consump-
                                                                tion_cost=None,
                                                                min_time_on=None,
                                                                min_time_off=None,
                                                                max_ramp_up=None,
                                                                max_ramp_down=None,
                                                                availabil-
                                                                ity_hours=None,
                                                                en-
                                                                ergy_type=None,
                                                                verbose=True)
```

Bases: *omegalpes.energy.units.energy_units.EnergyUnit*

Description

Simple Consumption unit

Attributes

- `p` : instantaneous power demand (kW)
- `p_max` : maximal instantaneous power demand (kW)
- `p_min` : minimal instantaneous power demand (kW)
- `energy_type` : type of energy ('Electrical', 'Heat', ...)
- `consumption_cost` : cost associated to the energy consumption

maximize_consumption (*weight=1*)

Parameters **weight** – Weight coefficient for the objective

minimize_consumption (*weight=1*)

Parameters **weight** – Weight coefficient for the objective

minimize_consumption_cost (*weight=1*)

Parameters **weight** – Weight coefficient for the objective

```
class omegalpes.energy.units.consumption_units.FixedConsumptionUnit (time,
                                                                    name,
                                                                    p: list
                                                                    = None,
                                                                    co2_out=None,
                                                                    start-
                                                                    ing_cost=None,
                                                                    operat-
                                                                    ing_cost=None,
                                                                    en-
                                                                    ergy_type=None,
                                                                    ver-
                                                                    bose=True)
```

Bases: *omegalpes.energy.units.energy_units.FixedEnergyUnit, omegalpes.energy.units.consumption_units.ConsumptionUnit*

Description

Consumption unit with a fixed consumption profile.

Attributes

- `p` : instantaneous power demand known in advance (kW)
- `energy_type` : type of energy ('Electrical', 'Heat', ...)
- `consumption_cost` : cost associated to the energy consumption

```
class omegalpes.energy.units.consumption_units.SeveralConsumptionUnit (time,  
                                                                    name,  
                                                                    fixed_cons,  
                                                                    p_min=1e-  
                                                                    05,  
                                                                    p_max=100000.0,  
                                                                    e_min=0,  
                                                                    e_max=1000000.0,  
                                                                    nb_unit_min=0,  
                                                                    nb_unit_max=None,  
                                                                    co2_out=None,  
                                                                    start-  
                                                                    ing_cost=None,  
                                                                    op-  
                                                                    erat-  
                                                                    ing_cost=None,  
                                                                    max_ramp_up=None,  
                                                                    max_ramp_down=None,  
                                                                    en-  
                                                                    ergy_type=None,  
                                                                    ver-  
                                                                    bose=True,  
                                                                    no_warn=True)
```

Bases: `omegalpes.energy.units.consumption_units.VariableConsumptionUnit`,
`omegalpes.energy.units.energy_units.SeveralEnergyUnit`

Description

Consumption unit based on a fixed consumption curve enabling to multiply several times (nb_unit) the same consumption curve.

Attributes

- `fixed_cons` : fixed consumption curve

```

class omegalpes.energy.units.consumption_units.SeveralImaginaryConsumptionUnit (time,
                                                                    name,
                                                                    fixed_cons,
                                                                    p_min=1e-
                                                                    05,
                                                                    p_max=100000.0,
                                                                    e_min=0,
                                                                    e_max=1000000,
                                                                    nb_unit_min=0,
                                                                    nb_unit_max=None,
                                                                    co2_out=None,
                                                                    start-
                                                                    ing_cost=None,
                                                                    op-
                                                                    er-
                                                                    at-
                                                                    ing_cost=None,
                                                                    max_ramp_up=None,
                                                                    max_ramp_down=None,
                                                                    en-
                                                                    ergy_type=None,
                                                                    ver-
                                                                    bose=True,
                                                                    no_warn=True)

```

Bases: `omegalpes.energy.units.consumption_units.VariableConsumptionUnit`,
`omegalpes.energy.units.energy_units.SeveralEnergyUnit`

Description

Consumption unit based on a fixed consumption curve enabling to multiply several times (nb_unit) the same consumption curve. Be careful, the solution may be imaginary as nb_unit can be continuous. The accurate number of the consumption unit should be calculated later.

Attributes

- `fixed_cons` : fixed consumption curve

```

class omegalpes.energy.units.consumption_units.ShiftableConsumptionUnit (time,
                                                                    name:
                                                                    str,
                                                                    power_values,
                                                                    manda-
                                                                    tory=True,
                                                                    co2_out=None,
                                                                    start-
                                                                    ing_cost=None,
                                                                    op-
                                                                    er-
                                                                    at-
                                                                    ing_cost=None,
                                                                    en-
                                                                    ergy_type=None,
                                                                    ver-
                                                                    bose=True)

```

Bases: `omegalpes.energy.units.energy_units.ShiftableEnergyUnit`, `omegalpes.energy.units.consumption_units.VariableConsumptionUnit`

Description

Consumption unit with shiftable consumption profile.

Attributes

- `power_values` : consumption profile to shift (kW)
- `mandatory` : indicates if the consumption is mandatory (True) or not

(False) * `starting_cost` : cost of the starting of the consumption * `operating_cost` : cost of the operation (€/kW) * `energy_type` : type of energy ('Electrical', 'Heat', ...)

```
class omegalpes.energy.units.consumption_units.SquareConsumptionUnit (time,  
                                                                    name,  
                                                                    p_square,  
                                                                    dura-  
                                                                    tion,  
                                                                    n_square,  
                                                                    t_between_sq,  
                                                                    co2_out=None,  
                                                                    start-  
                                                                    ing_cost=None,  
                                                                    operat-  
                                                                    ing_cost=None,  
                                                                    en-  
                                                                    ergy_type=None,  
                                                                    ver-  
                                                                    bose=True,  
                                                                    no_warn=False)  
                                                                    omegalpes.
```

Bases: `omegalpes.energy.units.energy_units.SquareEnergyUnit`,
`energy.units.consumption_units.VariableConsumptionUnit`

Description

Consumption unit with a fixed value and fixed duration.

Only the time of beginning can be modified

Operation can be mandatory or not

Attributes

- `p` : instantaneous power consumption (kW)
- `duration` : duration of the power delivery (hours)
- `mandatory` : indicates if the power delivery is mandatory or not
- `energy_type` : type of energy ('Electrical', 'Heat', ...)
- `consumption_cost` : cost associated to the energy consumption

```

class omegalpes.energy.units.consumption_units.VariableConsumptionUnit (time,
                                                                    name,
                                                                    p_min=1e-
                                                                    05,
                                                                    p_max=100000.0,
                                                                    e_min=0,
                                                                    e_max=1000000.0,
                                                                    co2_out=None,
                                                                    start-
                                                                    ing_cost=None,
                                                                    op-
                                                                    er-
                                                                    at-
                                                                    ing_cost=None,
                                                                    min_time_on=None,
                                                                    min_time_off=None,
                                                                    max_ramp_up=None,
                                                                    max_ramp_down=None,
                                                                    en-
                                                                    ergy_type=None,
                                                                    ver-
                                                                    bose=True,
                                                                    no_warn=True)

```

Bases: `omegalpes.energy.units.energy_units.VariableEnergyUnit`, `omegalpes.energy.units.consumption_units.ConsumptionUnit`

Description

Consumption unit with a variation of power between `p_min` et `p_max`.

Attributes

- `p_max` : maximal instantaneous power consumption (kW)
- `p_min` : minimal instantaneous power consumption (kW)
- `energy_type` : type of energy ('Electrical', 'Heat', ...)

Production_units module

This module defines the production units

The `production_units` module defines various kinds of production units with associated attributes and methods.

It includes :

- `ProductionUnit` : simple production unit inheriting from `EnergyUnit` and with an outer flow direction. The outside `co2` emissions, the starting cost, the operating cost, the minimal operating time, the minimal non-operating time, the maximal increasing ramp and the maximal decreasing ramp can be filled.

Objectives are also available :

- minimize starting cost, operating cost, total cost
- minimize production, `co2_emissions`, time of use
- maximize production
- `FixedProductionUnit` : Production unit with a fixed production profile.
- `VariableProductionUnit` : Production unit with a variation of power between `p_min` et `p_max`.

And also :

- `SeveralProductionUnit`: Production unit based on a fixed production curve enabling to multiply several times (`nb_unit`) the same production curve
- `SeveralImaginaryProductionUnit`: Production unit based on a fixed production curve enabling to multiply several times (`nb_unit`) the same production curve. Be careful, the solution may be imaginary as `nb_unit` can be continuous. The accurate number of the production unit should be calculated later
- `SquareProductionUnit`: Production unit with a fixed value and fixed duration.
- `ShiftableProductionUnit`: Production unit with shiftable production profile.

```
class omegalpes.energy.units.production_units.FixedProductionUnit (time, name:
                                                                    str,      p:
                                                                    list = None,
                                                                    co2_out=None,
                                                                    start-
                                                                    ing_cost=None,
                                                                    operat-
                                                                    ing_cost=None,
                                                                    en-
                                                                    ergy_type=None,
                                                                    ver-
                                                                    bose=True)
```

Bases: `omegalpes.energy.units.energy_units.FixedEnergyUnit`, `omegalpes.energy.units.production_units.ProductionUnit`

Description

Production unit with a fixed production profile.

Attributes

- `p` : instantaneous power production known by advance (kW)
- `energy_type` : type of energy ('Electrical', 'Heat', ...)

```
class omegalpes.energy.units.production_units.ProductionUnit (time,      name,
                                                                    p=None,
                                                                    p_min=1e-05,
                                                                    p_max=100000.0,
                                                                    e_min=0,
                                                                    e_max=1000000.0,
                                                                    co2_out=None,
                                                                    start-
                                                                    ing_cost=None,
                                                                    operat-
                                                                    ing_cost=None,
                                                                    min_time_on=None,
                                                                    min_time_off=None,
                                                                    max_ramp_up=None,
                                                                    max_ramp_down=None,
                                                                    availabil-
                                                                    ity_hours=None,
                                                                    en-
                                                                    ergy_type=None,
                                                                    verbose=True,
                                                                    no_warn=True)
```

Bases: `omegalpes.energy.units.energy_units.EnergyUnit`

Description

Simple Production unit

Attributes

- `co2_out`: outside co2 emissions
- `starting_cost`: the starting cost
- `operating_cost`: the operating cost
- `min_time_on` : the minimal operating time
- `min_time_off` : the minimal non-operating time
- `max_ramp_up` : the maximal increasing ramp
- `max_ramp_down` ; the maximal decreasing ramp

maximize_production (*weight=1*)

Parameters **weight** – Weight coefficient for the objective

minimize_production (*weight=1*)

Parameters **weight** – Weight coefficient for the objective

```
class omegalpes.energy.units.production_units.SeveralImaginaryProductionUnit (time,
                                                                    name,
                                                                    fixed_prod,
                                                                    p_min=1e-
                                                                    05,
                                                                    p_max=100000.0,
                                                                    e_min=0,
                                                                    e_max=1000000.0,
                                                                    nb_unit_min=0,
                                                                    nb_unit_max=None,
                                                                    co2_out=None,
                                                                    start-
                                                                    ing_cost=None,
                                                                    op-
                                                                    er-
                                                                    at-
                                                                    ing_cost=None,
                                                                    max_ramp_up=None,
                                                                    max_ramp_down=None,
                                                                    en-
                                                                    ergy_type=None,
                                                                    ver-
                                                                    bose=True,
                                                                    no_warm=True)
```

Bases: `omegalpes.energy.units.production_units.VariableProductionUnit`,
`omegalpes.energy.units.energy_units.SeveralEnergyUnit`

Description

Production unit based on a fixed production curve enabling to multiply several times (`nb_unit`) the same production curve. Be careful, the solution may be imaginary as `nb_unit` can be continuous. The accurate number of the production unit should be calculated later.

Attributes

- `fixed_prod` : fixed production curve

```
class omegalpes.energy.units.production_units.SeveralProductionUnit (time,  
                                                                    name,  
                                                                    fixed_prod,  
                                                                    p_min=1e-  
                                                                    05,  
                                                                    p_max=100000.0,  
                                                                    e_min=0,  
                                                                    e_max=1000000.0,  
                                                                    nb_unit_min=0,  
                                                                    nb_unit_max=None,  
                                                                    co2_out=None,  
                                                                    start-  
                                                                    ing_cost=None,  
                                                                    operat-  
                                                                    ing_cost=None,  
                                                                    max_ramp_up=None,  
                                                                    max_ramp_down=None,  
                                                                    en-  
                                                                    ergy_type=None,  
                                                                    ver-  
                                                                    bose=True,  
                                                                    no_warn=True)
```

Bases: `omegalpes.energy.units.production_units.VariableProductionUnit`,
`omegalpes.energy.units.energy_units.SeveralEnergyUnit`

Description

Production unit based on a fixed production curve enabling to multiply several times (`nb_unit`) the same production curve. `nb_unit` is an integer variable.

Attributes

- `fixed_prod` : fixed production curve

```
class omegalpes.energy.units.production_units.ShiftableProductionUnit (time,  
                                                                    name:  
                                                                    str,  
                                                                    power_values,  
                                                                    manda-  
                                                                    tory=True,  
                                                                    co2_out=None,  
                                                                    start-  
                                                                    ing_cost=None,  
                                                                    op-  
                                                                    erat-  
                                                                    ing_cost=None,  
                                                                    en-  
                                                                    ergy_type=None,  
                                                                    ver-  
                                                                    bose=True)
```

Bases: `omegalpes.energy.units.energy_units.ShiftableEnergyUnit`, `omegalpes.energy.units.production_units.VariableProductionUnit`

Description

Production unit with shiftable production profile.

Attributes

- `power_values` : production profile to shift (kW)
- `mandatory` : indicates if the production is mandatory : True or not : False
- `starting_cost` : cost of the starting of the production
- `operating_cost` : cost of the operation (€/kW)
- `energy_type` : type of energy ('Electrical', 'Heat', ...)

```
class omegalpes.energy.units.production_units.SquareProductionUnit (time,
                                                                    name,
                                                                    p_square,
                                                                    duration,
                                                                    n_square,
                                                                    t_between_sq,
                                                                    co2_out=None,
                                                                    start-
                                                                    ing_cost=None,
                                                                    operat-
                                                                    ing_cost=None,
                                                                    en-
                                                                    ergy_type=None,
                                                                    ver-
                                                                    bose=True,
                                                                    no_warn=True)
Bases:      omegalpes.energy.units.energy_units.SquareEnergyUnit,
            omegalpes.energy.units.production_units.VariableProductionUnit
```

Description

Production unit with a fixed value and fixed duration.
 Only the time of beginning can be modified.
 Operation can be mandatory or not.

Attributes

- `p` : instantaneous power production (kW)
- `duration` : duration of the power delivery (hours)
- `mandatory` : indicates if the power delivery is mandatory or not
- `energy_type` : type of energy ('Electrical', 'Heat', ...)

```
class omegalpes.energy.units.production_units.VariableProductionUnit (time,
                                                                    name,
                                                                    p_min=1e-
                                                                    05,
                                                                    p_max=100000.0,
                                                                    e_min=0,
                                                                    e_max=1000000.0,
                                                                    co2_out=None,
                                                                    start-
                                                                    ing_cost=None,
                                                                    operat-
                                                                    ing_cost=None,
                                                                    min_time_on=None,
                                                                    min_time_off=None,
                                                                    max_ramp_up=None,
                                                                    max_ramp_down=None,
                                                                    en-
                                                                    ergy_type=None,
                                                                    ver-
                                                                    bose=True,
                                                                    no_warn=True)
                                                                    omegalpes.
```

Bases: `omegalpes.energy.units.energy_units.VariableEnergyUnit`, `energy.units.production_units.ProductionUnit`

Description

Production unit with a variation of power between `p_min` et `p_max`.

Attributes

- `p_max` : maximal instantaneous power production (kW)
- `p_min` : minimal instantaneous power production (kW)
- `energy_type` : type of energy ('Electrical', 'Heat', ...)

Conversion_units module

This module defines the conversion units, inheriting from `AssemblyUnits`

The `conversion_units` module defines various classes of conversion units, from generic to specific ones.

It includes :

- `ConversionUnit` : simple conversion unit. It inherits from `AssemblyUnit`.
- `ElectricalToThermalConversionUnit` : Electrical to thermal Conversion unit with an electricity consumption and a thermal production linked by and electrical to thermal ratio. It inherits from `ConversionUnit`
- `HeatPump` : Simple Heat Pump with an electricity consumption, a heat production and a heat consumption. It has a theoretical coefficient of performance COP and inherits from `ConversionUnit`.

```
class omegalpes.energy.units.conversion_units.ConversionUnit (time,      name,
                                                                prod_units=None,
                                                                cons_units=None,
                                                                rev_units=None,
                                                                verbose=True)
```

Bases: `omegalpes.energy.units.energy_units.AssemblyUnit`

Description

Simple Conversion unit, inheriting from AssemblyUnit

Attributes

- time : TimeUnit describing the studied time period
- prod_units : list of the production units
- cons_units : list of the consumption units
- poles : dictionary of the poles of the conversion unit

```
class omegalpes.energy.units.conversion_units.ElectricalConversionUnit (time,
                                                                    name,
                                                                    pmin_in_elec=1e-05,
                                                                    pmax_in_elec=100000.0,
                                                                    p_in_elec=None,
                                                                    pmin_out_elec=1e-05,
                                                                    pmax_out_elec=100000.0,
                                                                    p_out_elec=None,
                                                                    elec_to_elec_ratio=1)
```

Bases: *omegalpes.energy.units.conversion_units.ConversionUnit*

Description

Electrical Conversion unit with an electricity consumption and an electricity production

Attributes

- elec_production_unit : electricity production unit (electrical output)
- elec_consumption_unit : electricity consumption unit (electrical input)
- conversion : Dynamic Constraint linking the electrical input to the electrical output through the elec_to_elec ratio

```
class omegalpes.energy.units.conversion_units.ElectricalToThermalConversionUnit (time,
                                                                    name,
                                                                    pmin_in_elec=1e-05,
                                                                    pmax_in_elec=100000.0,
                                                                    p_in_elec=None,
                                                                    pmin_out_therm=1e-05,
                                                                    pmax_out_therm=100000.0,
                                                                    p_out_therm=None,
                                                                    elec_to_therm_ratio=1,
                                                                    verbose=True)
```

Bases: *omegalpes.energy.units.conversion_units.ConversionUnit*

Description

Electrical to thermal Conversion unit with an electricity consumption and a thermal production

Attributes

- thermal_production_unit : thermal production unit (thermal output)
- elec_consumption_unit : electricity consumption unit (electrical input)

- conversion : Dynamic Constraint linking the electrical input to the thermal output through the electrical to thermal ratio

```
class omegalpes.energy.units.conversion_units.HeatPump (time, name,
                                                         pmin_in_elec=1e-05,
                                                         pmax_in_elec=100000.0,
                                                         p_in_elec=None,
                                                         pmin_in_therm=1e-05,
                                                         pmax_in_therm=100000.0,
                                                         p_in_therm=None,
                                                         pmin_out_therm=1e-05,
                                                         pmax_out_therm=100000.0,
                                                         p_out_therm=None, cop=3,
                                                         losses=0)
```

Bases: *omegalpes.energy.units.conversion_units.ConversionUnit*

Description

Simple Heat Pump with an electricity consumption, a thermal production and a thermal consumption. It has a theoretical coefficient of performance COP and inherits from ConversionUnit.

Attributes

- thermal_production_unit : thermal production unit (condenser)
- elec_consumption_unit : electricity consumption unit (electrical input)
- thermal_consumption_unit : heat consumption unit (evaporator)
- COP : Quantity describing the coefficient of performance of the heat pump
- conversion : Dynamic Constraint linking the electrical input to the thermal output through the electrical to thermal ratio
- power_flow : Dynamic constraint linking the thermal output to the electrical and thermal inputs in relation to the losses.

```
class omegalpes.energy.units.conversion_units.ReversibleConversionUnit (time,
                                                                           name,
                                                                           pmin_up=1e-05,
                                                                           pmax_up=100000.0,
                                                                           pmin_down=1e-05,
                                                                           pmax_down=100000.0,
                                                                           up2down_eff=1,
                                                                           down2up_eff=1,
                                                                           energy_type_up=None,
                                                                           energy_type_down=None,
                                                                           verbose=True)
```

Bases: *omegalpes.energy.units.conversion_units.ConversionUnit*

Description

Reversible Conversion unit with two reversible units, one for each side of the conversion unit. These sides will be called upstream and downstream.

Attributes

- rev_unit_upstream: reversible unit upstream
- rev_unit_downstream: reversible unit downstream
- conversion_up2down: Dynamic Constraint linking the consumption of the

upstream reversible unit to the production of the downstream reversible unit through the up2down_eff

* conversion_down2up: Dynamic Constraint linking the consumption of the downstream reversible unit to the production of the upstream reversible unit through the down2up_eff

Storage_units module

This module defines the storage units

The storage_units module defines various kinds of storage units with associated attributes and methods, from simple to specific ones.

It includes :

- StorageUnit : simple storage unit inheriting from EnergyUnit, with storage specific attributes. It includes the objective “minimize capacity”.
- Thermocline storage : a thermal storage that need to cycle (i.e. reach SOC_max) every period of Tcycle

```
class omegalpes.energy.units.storage_units.StorageUnit (time, name, pc_min=1e-05,
                                                         pc_max=100000.0,
                                                         pd_min=1e-05,
                                                         pd_max=100000.0, capacity=None,
                                                         e_0=None, e_f=None, soc_min=0,
                                                         soc_max=1, eff_c=1, eff_d=1,
                                                         self_disch=0, self_disch_t=0,
                                                         ef_is_e0=False, cycles=None,
                                                         energy_type=None, e_min=-1000000.0,
                                                         e_max=1000000.0)
```

Bases: *omegalpes.energy.units.energy_units.VariableEnergyUnit*

Description

Simple Storage unit

Attributes

- capacity (Quantity): maximal energy that can be stored [kWh]
- e (Quantity): energy at time t in the storage [kWh]
- set_soc_min (DynamicConstraint): constraining the energy to be above the value : soc_min*capacity
- set_soc_max (DynamicConstraint): constraining the energy to be below the value : soc_max*capacity
- pc (Quantity) : charging power [kW]
- pd (Quantity) : discharging power [kW]
- uc (Quantity) : binary variable describing the charge of the storage unit : 0 : Not charging & 1 : charging
- calc_e (DynamicConstraint) : energy calculation at time t ; relation power/energy

- `calc_p` (DynamicConstraint) : power calculation at time t ; power flow equals charging power minus discharging power
- `on_off_stor` (DynamicConstraint) : making $u[t]$ matching with storage modes (on/off)
- `def_max_charging` (DynamicConstraint) : defining the max charging power, avoiding charging and discharging at the same time
- `def_max_discharging` (DynamicConstraint) : defining the max discharging power, avoiding charging and discharging at the same time
- `def_min_charging` (DynamicConstraint) : defining the min charging power, avoiding charging and discharging at the same time
- `def_min_discharging` (DynamicConstraint) : defining the min discharging power, avoiding charging and discharging at the same time
- `set_e_0` (ExternalConstraint) : set the energy state for $t=0$
- `e_f` (Quantity) : energy in the storage at the end of the time horizon, i.e. after the last time step [kWh]
- `e_f_min` (Constraint) : `e_f` value is constrained above `soc_min*capacity`
- `e_f_max` (Constraint) : `e_f` value is constrained below `soc_max*capacity`
- `set_e_f` (Constraint) : when `e_f` is given, it is set in the same way the energy is, but after the last time step
- `calc_e_f` (Constraint) : when `e_f` is not given, it is calculated in the same way the energy is, but after the last time step
- `ef_is_e0` (ExternalConstraint) : Imposing $ef=e0$ on the time period.
- `cycles` (ExternalDynamicConstraint) : setting a cycle constraint $e[t] = e[t+cycles/dt]$

minimize_capacity (*weight=1*)

Parameters **weight** – Weight coefficient for the objective

```
class omegalpes.energy.units.storage_units.ThermoclineStorage(time,          name,  
                                                             pc_min=1e-05,  
                                                             pc_max=100000.0,  
                                                             pd_min=1e-05,  
                                                             pd_max=100000.0,  
                                                             capacity=None,  
                                                             e_0=None,  
                                                             e_f=None,  
                                                             soc_min=0,  
                                                             soc_max=1,  
                                                             eff_c=1, eff_d=1,  
                                                             self_disch=0,  
                                                             e_min=-  
                                                             1000000.0,  
                                                             e_max=1000000.0,  
                                                             Tcycl=120,  
                                                             ef_is_e0=False)
```

Bases: `omegalpes.energy.units.storage_units.StorageUnit`

Description

Class `ThermoclineStorage` : class defining a thermocline heat storage, inheriting from `StorageUnit`.

Attributes

- `is_soc_max` (Quantity) : indicating if the storage is fully charged 0:No 1:Yes

- `def_is_soc_max_inf` (DynamicConstraint) : setting the right value for `is_soc_max`
- `def_is_soc_max_sup` (DynamicConstraint) : setting the right value for `is_soc_max`
- `force_soc_max` (ExtDynConstraint) : The energy has to be at least once at its maximal value during the period `Tcycl`.

Reversible_units module

This module defines the reversible units

The `reversible_units` module defines various kinds of reversible units with associated attributes and methods, from simple to specific ones, inheriting from `AssemblyUnit`.

It includes :

- `ReversibleUnit` : simple reversible unit with only one consumption and one production units. It can both produce and consume energy but not at the same time.

```
class omegalpes.energy.units.reversible_units.ReversibleUnit (time, name,
                                                             pmin_cons=1e-05,
                                                             pmax_cons=100000.0,
                                                             p_cons=None,
                                                             pmin_prod=1e-05,
                                                             pmax_prod=100000.0,
                                                             p_prod=None, en-
                                                             ergy_type_prod=None, en-
                                                             ergy_type_cons=None,
                                                             verbose=True)
```

Bases: `omegalpes.energy.units.energy_units.AssemblyUnit`

Description

Simple Reversible unit

Attributes

- `production_unit` (ProductionUnit)
- `consumption_unit` (ConsumptionUnit)
- `def_rev` (DynamicConstraint): definition of the reversible constraint
- `def_rev_c` (DynamicConstraint): definition of the reversible

constraint in the case where only the consumption is fixed * `def_rev_p` (DynamicConstraint): definition of the reversible constraint in the case where only the production is fixed

Energy_nodes module

This module defines the energy nodes that will allow energy transmission between the various energy units and conversion units

The `energy_node` module includes the `EnergyNode` class for energy transmission between production, consumption, conversion and storage. Defining several energy nodes and exporting/importing energy between them can also allow for a better demarcation of the energy system.

```
class omegalpes.energy.energy_nodes.EnergyNode (time, name, energy_type=None, operator=None)
```

Bases: *omegalpes.general.optimisation.core.OptObject*

This class defines an energy node.

```
add_connected_energy_unit (unit)
```

Add an EnergyUnit to the connected_units list

```
add_pole (pole: omegalpes.energy.io.poles.Epole) → None
```

Add an energy pole to the poles_list

Parameters *pole* – Epole

```
connect_units (*units)
```

Connecting all EnergyUnit to the EnergyNode

Parameters *units* (*list*) – EnergyUnits connected to the EnergyNode

```
create_export (node, export_min, export_max)
```

Create the export from the EnergyNode (self) to the EnergyNode (node)

Parameters

- **node** – EnergyNode to whom power can be exported
- **export_min** – Minimal value of exported power when there is export
- **export_max** – Maximal value of exported power when there is export

Returns Quantity that defines the power exported

```
export_to_node (node, export_min=1e-05, export_max=100000.0)
```

Add an export of power from the node to another node

Parameters

- **node** – EnergyNode to whom power can be exported
- **export_min** – Minimal value of exported power when there is export
- **export_max** – Maximal value of exported power when there is export

```
get_connected_energy_units
```

Return the list of connected EnergyUnits in the EnergyNode

```
get_exports
```

Return the list of exports to the EnergyNode

```
get_flows
```

Get all the power flows of the energy node :rtype: list :return: list of power flows

```
get_imports
```

Return the list of imports to the EnergyNode

```
get_poles
```

Return the list of energy poles in the EnergyNode

```
import_from_node (node, import_min=1e-05, import_max=100000.0)
```

Parameters

- **node** – EnergyNode from whom power can be imported
- **import_min** – Minimal value of imported power when there is import
- **import_max** – Maximal value of imported power when there is import

is_export_flow (*flow*)
Get if the power flow is an export or not

is_import_flow (*flow*)
Get if the power flow is an import or not

set_power_balance ()
Set the power balance equation for the EnergyNode

Thermal Building module

This module enables to model buildings as thermal loads

```
class omegalpes.energy.buildings.thermal.HeatingLoad (time, name, tz,
                                                    p_max=10000000000000.0,
                                                    T_set=19, temp_margin=1,
                                                    no_cooling=True)

Bases: omegalpes.energy.units.consumption_units.VariableConsumptionUnit

maximize_thermal_comfort (T_op=None, weight=1)
```

Parameters

- **T_op** – Operative temperature wished for the maximal thermal comfort
- **weight** – Weight of the objective

```
class omegalpes.energy.buildings.thermal.RCNetwork_1 (time, name, T_ext,
                                                    theta_ec, theta_em,
                                                    T_int_min=0, T_int_max=50,
                                                    theta_ea=None, theta_c=None,
                                                    theta_m=None, h_ea=0,
                                                    h_ac=0, h_ec=0, h_mc=0,
                                                    h_em=0, c_m=0, f_im=None,
                                                    f_r_l=0.7, f_r_p=0.5,
                                                    f_r_a=0.2, f_sa=0.1,
                                                    f_sm=None, f_sc=None,
                                                    f_ic=None, f_hc_cv=None,
                                                    U_wall=0.2, U_win=1.2,
                                                    U_roof=0.2, e_wall=0.9,
                                                    e_win=0.9, e_roof=0.9,
                                                    a_wall=0.6, a_roof=0.6,
                                                    A_wall=None, A_win=None,
                                                    A_roof=None, owner=None)

Bases: omegalpes.general.optimisation.core.OptObject
```

```
class omegalpes.energy.buildings.thermal.ThermalZone (rc_network, phi_i_a,
                                                    phi_i_l, phi_i_p, I_sol_av,
                                                    Fsh_win, T_mean, T_dew,
                                                    sky_cover=1, T_ext=None,
                                                    hvac_prop=None)

Bases: omegalpes.general.optimisation.core.OptObject

split_heating_and_cooling (p_max_heating=10000000000000.0,
                            p_max_cooling=10000000000000.0)
```

```
class omegalpes.energy.buildings.thermal.ZEA_RCNetwork_1 (time, name, T_ext,
A_f, A_win, Aext_v,
A_roof, footprint, U_win,
U_wall, U_roof, U_base,
floors, e_wall=0.9,
e_win=0.9, e_roof=0.9,
a_wall=0.6, a_roof=0.6,
construction='heavy',
height_bg=0,
perimeter=0,
f_hc_cv=1, void=0,
hvac_prop=None,
T_int_min=0,
T_int_max=50,
owner=None)
```

Bases: *omegalpes.energy.buildings.thermal.RCNetwork_1*

```
omegalpes.energy.buildings.thermal.calc_Am (Cm_Af, Af)
omegalpes.energy.buildings.thermal.calc_Aop_bel (height_bg, perimeter, footprint)
omegalpes.energy.buildings.thermal.calc_Aop_sup (Awall_all, void, win-
dow_to_wall_ratio)
omegalpes.energy.buildings.thermal.calc_Hd (Aop_sup, U_wall, footprint, U_roof)
omegalpes.energy.buildings.thermal.calc_Hg (Aop_bel, U_base)
omegalpes.energy.buildings.thermal.calc_Htr_op (Aop_bel, Aop_sup, footprint, U_base,
U_wall, U_roof)
omegalpes.energy.buildings.thermal.calc_I_rad_linearization_coef (Tdry,
Tdew, Tlin,
sky_cover=1)
```

Parameters

- **T_dry** – Dry bulb temperature in Celsius
- **T_dew** – Dew point temperature in Celsius
- **sky_cover** –

Returns list(A), list(B):

```
omegalpes.energy.buildings.thermal.calc_I_sol (I_sol_average, Aop_sup, Aroof, Awin,
a_wall, a_roof, U_wall, U_roof,
Fsh_win)
```

Parameters

- **I_sol_average** – W/m2
- **Aop_sup** – Opaque wall areas above ground (excluding voids and windows) [m2]
- **Aroof** – Roof area [m2]
- **Awin** – Windows area [m2]
- **a_wall** – Absorption coefficient of the walls [0..1]
- **a_roof** – Absorption coefficeint of the roof [0..1]
- **U_wall** –
- **U_roof** –

- **Fsh_win** – Shading factor for windows

Returns I_{sol} [kW]

`omegalpes.energy.buildings.thermal.calc_T_sky(T_dry, T_dew, sky_cover=1)`

Parameters

- **T_dry** – Dry bulb temperature in Celsius
- **T_dew** – Dew point temperature in Celsius
- **sky_cover** – Sky cover

`omegalpes.energy.buildings.thermal.calc_cm(Cm_Af, Af)`

`omegalpes.energy.buildings.thermal.calc_skytemp(Tdrybulb, Tdewpoint, N=1)`

Copyright 2014, Architecture and Building Systems - ETH Zurich

Parameters

- **Tdrybulb** – Drybulb temperature [°C]
- **Tdewpoint** – Dewpoint temperature [°C]
- **N** – Sky cover

Returns Sky temperature in °C

`omegalpes.energy.buildings.thermal.get_Cm_Af(construction)`

Description code Cm_Af Light construction T1 110000 Medium construction T2 165000 Heavy construction T3 300000

`omegalpes.energy.buildings.thermal.lookup_effective_mass_area_factor(cm)`

Look up the factor to multiply the conditioned floor area by to get the effective mass area by building construction type. This is used for the calculation of the effective mass area “Am” in *get_prop_RC_model*. Standard values can be found in the Annex G of ISO EN13790

param *cm*: The internal heat capacity per unit of area [J/m²].

return Effective mass area factor (0, 2.5 or 3.2 depending on *cm* value).

`omegalpes.energy.buildings.thermal.write_linerazation_exp(T_dry, T_dew, sky_cover, Tlin, U_win, U_wall, U_roof, e_win, e_wall, e_roof, A_win, A_wall, A_roof, name)`

Exergy module

This module contains the exergy assessment routines of OMEGALPES. This module:

- 1) Determines inlet, outlet or contained exergy of, respectively, any ConsumptionUnit, ProductionUnit or Storage-Unit.
- 2) Determines exergy destruction within any EnergyUnit. 2) Recognizes Electrical and Thermal energy. 3) Can calculate exergy for a single unit or for a list of units. 4) Can proceed with only one temperature value or with a list of temperatures.

- 4.1. Formulates exergy for one single EnergyUnit and temperature. 4.2. Formulates timely exergy if one single EnergyUnit and a list of

temperatures is provided.

4.3. Formulates exergy for each unit within a list of EnergyUnits if only one temperature is provided.

4.4. Formulates timely exergy for each unit within a list of EnergyUnits if a list of temperatures is provided.

The exergy-related classes defined in this module are not physical units. They are virtual units attached to their energetic counterparts. Consequently, the exergy and exergy destruction calculated in this module are attached to the EnergyUnit as a Quantity at the moment of calculating it.

Copyright 2018 G2Elab / MAGE

Licensed under the Apache License, Version 2.0 (the “License”); you may not use this file except in compliance with the License. You may obtain a copy of the License at

<http://www.apache.org/licenses/LICENSE-2.0>

Unless required by applicable law or agreed to in writing, software distributed under the License is distributed on an “AS IS” BASIS, WITHOUT WARRANTIES OR CONDITIONS OF ANY KIND, either express or implied. See the License for the specific language governing permissions and limitations under the License.

```
class omegalpes.energy.exergy.ElectricalExergy (energy_unit:
                                                omegalpes.energy.units.energy_units.EnergyUnit)
    Bases: omegalpes.general.optimisation.core.OptObject
class omegalpes.energy.exergy.ExergyDestruction (energy_unit=None,      exergy_eff=1,
                                                temp_ref=20, temp_heat=None)
    Bases: omegalpes.general.optimisation.core.OptObject
class omegalpes.energy.exergy.ThermalExergy (energy_unit:
                                                omegalpes.energy.units.energy_units.EnergyUnit,
                                                temp_heat: int, temp_ref=20)
    Bases: omegalpes.general.optimisation.core.OptObject
```

Poles module

This module defines inputs and outputs of as poles

The poles module includes :

- FlowPole : this class defines a pole with a directed flow (in or out)
- EPole : this class define an energy pole

```
class omegalpes.energy.io.poles.Epole (p, direction, energy_type=None)
    Bases: omegalpes.energy.io.poles.FlowPole
```

Description

Definition of an energetic pole, power and power flow direction convention ‘in’ or ‘out’

```
class omegalpes.energy.io.poles.FlowPole (flow='flow', direction='in')
    Bases: dict
```

Description

Interface for basics flux poles

The **actor classes** enables to build the energy model considering pre-defined stakeholders’ constraints and objectives

2.2.2 actor package

The actor modelling is based on a main actor class defined on the actor module. Then, the actors are divided in two categories: the “operator actors” who operates energy units and the “regulator actors” who unable to create regulation constraints.

- *Actor module*
- *Operator_actors module*
- *Consumer_actors module*
- *Producer_actors module*
- *Consumer_producer_actors module*
- *Regulator_actors module*

Actor module

This modules define the basic Actor object

Few methods are available:

- `add_external_constraint`
- `add_external_dynamic_constraint`
- `add_objective`

class `omegalpes.actor.actor.Actor` (*name*, *no_warn=True*, *verbose=True*)

Bases: `omegalpes.general.optimisation.core ОптимаObject`

Description

Actor class is the basic class to model an actor. The basic actor is defined by its name and description. An actor is then defined by its constraints and objectives.

Attributes

- `description` : description as an Actor ОптимаObject

add_external_constraint (*cst_name*, *exp*)

Enable to add an external constraint linked with an actor

Parameters

- **cst_name** – name of the constraint
- **exp** – expression of the constraint

add_external_dynamic_constraint (*cst_name*, *exp_t*, *t_range='for t in time.I'*)

Enable to add an external dynamic constraint linked with an actor. A dynamic constraint changes over time

Parameters

- **cst_name** – name of the constraint
- **exp** – expression of the constraint depending on the time
- **t_range** – expression of time for the constraint

add_objective (*obj_name, exp*)

Enable to add an objective linked with an actor

Parameters

- **obj_name** – name of the objective
- **exp** – expression of the objective

remove_external_constraints (*ext_cst_name_list=None*)

Enable to remove an external constraint linked with an actor

Parameters **ext_cst_name_list** – list of external constraint that would be removed

Operator_actors module

This module defines the **operator_actor** and its scope of responsibility

```
class omegalpes.actor.operator_actors.operator_actors.OperatorActor (name,  
                                                                    oper-  
                                                                    ated_unit_type_tuple,  
                                                                    oper-  
                                                                    ated_unit_list=None,  
                                                                    oper-  
                                                                    ated_node_list=None,  
                                                                    ver-  
                                                                    bose=True)
```

Bases: *omegalpes.actor.actor.Actor*

Description

OperatorActor class inherits from the the basic class Actor. It enables one to model an actor who operates energy units which is part of its scope of responsibility. An operator actor has objectives and constraints which are linked to the energy units he operates.

Attributes

- **name** : name of the actor
- **operated_unit_list**: list of the energy units operated by the actor or more precisely in its scope of responsibility

Consumer_actors module

This module describes the **Consumer actor**

Few objectives and constraints are available.

Objectives :

- **maximize_consumption**
- **minimize_consumption**
- **minimize_co2_consumption**
- **minimize_consumption_costs**

Constraints :

- **energy_consumption_minimum**
- **energy_consumption_maximum**

- `power_consumption_minimum`
- `power_consumption_maximum`

```
class omegalpes.actor.operator_actors.consumer_actors.Consumer(name,      oper-
                                                                ated_unit_list,
                                                                oper-
                                                                ated_node_list=None,
                                                                verbose=True)
```

Bases: `omegalpes.actor.operator_actors.operator_actors.OperatorActor`

Description

Consumer class inherits from the the class `OperatorActor`. It enables one to model a consumer actor.

energy_consumption_maximum (*max_e_tot, cst_operated_unit_list=None*)

To create the actor constraint of a maximum of energy consumption.

Parameters

- **max_e_tot** – Maximum of the total energy consumption over the study period
- **cst_operated_unit_list** – List of units on which the constraint will be applied.
Might be empty.

energy_consumption_minimum (*min_e_tot, cst_operated_unit_list=None*)

To create the actor constraint of a minimum of energy consumption.

Parameters

- **min_e_tot** – Minimum of the total energy consumption over the study period
- **cst_operated_unit_list** – List of units on which the constraint will be applied.
Might be empty.

maximize_consumption (*obj_operated_unit_list=None, weight=1*)

To create the objective in order to maximize the consumption of the consumer's units (all or part of them).

Parameters

- **obj_operated_unit_list** – List of units on which the objective will be applied.
Might be empty
- **weight** – Weight coefficient for the objective

minimize_co2_consumption (*obj_operated_unit_list=None, weight=1*)

To create the objective in order to minimize the co2 emissions due to the consumer's units (all or part of them).

Parameters

- **obj_operated_unit_list** – List of units on which the objective will be applied.
Might be empty
- **weight** – Weight coefficient for the objective

minimize_consumption (*obj_operated_unit_list=None, weight=1*)

To create the objective in order to minimize the consumption of the consumer's units (all or part of them).

Parameters

- **obj_operated_unit_list** – List of units on which the objective will be applied.
Might be empty
- **weight** – Weight coefficient for the objective

minimize_consumption_cost (*obj_operated_unit_list=None, weight=1*)

To create the objective in order to minimize the expenses due to the consumer's units (all or part of them).

Parameters

- **obj_operated_unit_list** – List of units on which the objective will be applied.
Might be empty
- **weight** – Weight coefficient for the objective

power_consumption_maximum (*max_p, time, cst_operated_unit_list=None*)

To create the actor constraint of a maximum of power consumption.

Parameters

- **max_p** – Maximum of the power consumption. May be an int, float or a list with the size of the period study
- **time** – period of the study
- **cst_operated_unit_list** – List of units on which the constraint will be applied.
Might be empty.

power_consumption_minimum (*min_p, time, cst_operated_unit_list=None*)

To create the actor constraint of a minimum of power consumption.

Parameters

- **min_p** – Minimum of the power consumption. May be an int, float or a list with the size of the period study
- **time** – period of the study
- **cst_operated_unit_list** – List of units on which the constraint will be applied.
Might be empty.

Producer_actors module

This module describes the Producer actor

Few objectives and constraints are available.

Objectives :

- maximize_production
- minimize_production
- minimize_time_of_use
- minimize_co2_emissions
- minimize_costs
- minimize_operating_cost
- minimize_starting_cost

Constraints :

- energy_production_minimum
- energy_production_maximum
- power_production_minimum
- power_production_maximum

```
class omegalpes.actor.operator_actors.producer_actors.Producer(name,      oper-  
                                                                ated_unit_list,  
                                                                oper-  
                                                                ated_node_list=None,  
                                                                verbose=True)
```

Bases: *omegalpes.actor.operator_actors.operator_actors.OperatorActor*

Description

Producer class inherits from the the class OperatorActor. It enables one to model an energy producer actor.

energy_production_maximum (*max_e_tot, cst_operated_unit_list=None*)

To create the actor constraint of a maximum of energy production.

Parameters

- **max_e_tot** – Maximum of the total energy production over the period of the study
- **cst_operated_unit_list** – List of units on which the constraint will be applied. Might be empty.

energy_production_minimum (*min_e_tot, cst_operated_unit_list=None*)

To create the actor constraint of a minimum of energy production.

Parameters

- **min_e_tot** – Minimum of the total energy production over the period of the study
- **cst_operated_unit_list** – List of units on which the constraint will be applied. Might be empty.

maximize_production (*obj_operated_unit_list=None, weight=1*)

To create the objective in order to maximize the production of the producer’s units (all or part of them).

Parameters

- **obj_operated_unit_list** – List of units on which the objective will be applied. Might be empty.
- **weight** – Weight coefficient for the objective

minimize_co2_emissions (*obj_operated_unit_list=None, weight=1*)

To create the objective in order to minimize the co2 emissions of the producer’s units (all or part of them). based on the quantity “co2_emission”

Parameters

- **obj_operated_unit_list** – list of the operated energy units on which the objective will be applied
- **weight** – weight of the objective

minimize_costs (*obj_operated_unit_list=None, weight=1*)

To create the objective in order to minimize the cost of the producer’s units (all or part of them).

Parameters

- **obj_operated_unit_list** – list of the operated energy units on which the objective will be applied
- **weight** – weight of the objective

minimize_operating_cost (*obj_operated_unit_list=None, weight=1*)

To create the objective in order to minimize the operating costs of the producer’s units (all or part of them).

Parameters

- **obj_operated_unit_list** – list of the operated energy units on which the objective will be applied
- **weight** – weight of the objective

minimize_production (*obj_operated_unit_list=None, weight=1*)

To create the objective in order to minimize the production of the producer's units (all or part of them).

Parameters

- **obj_operated_unit_list** – List of units on which the objective will be applied. Might be empty.
- **weight** – Weight coefficient for the objective

minimize_starting_cost (*obj_operated_unit_list=None, weight=1*)

To create the objective in order to minimize the starting costs of the producer's units (all or part of them).

Parameters

- **obj_operated_unit_list** – list of the operated energy units on which the objective will be applied
- **weight** – weight of the objective

minimize_time_of_use (*obj_operated_unit_list=None, weight=1*)

To create the objective in order to minimize the time of use of the producer's units (all or part of them).

Parameters

- **obj_operated_unit_list** – List of units on which the objective will be applied. Might be empty.
- **weight** – Weight coefficient for the objective

power_production_maximum (*max_p, time, cst_operated_unit_list=None*)

To create the actor constraint of a maximum of power production.

Parameters

- **max_p** – Minimum of the power production. May be an int, float or a list with the size of the period study
- **time** – period of the study
- **cst_operated_unit_list** – List of units on which the constraint will be applied. Might be empty.

power_production_minimum (*min_p, time, cst_operated_unit_list=None*)

To create the constraint of a minimum of power production.

Parameters

- **min_p** – Minimum of the power production. May be an int, float or a list with the size of the period study
- **time** – period of the study
- **cst_operated_unit_list** – List of units on which the constraint will be applied. Might be empty.

Consumer_producer_actors module

This module describes the Prosumer (producer and consumer) actor

```
class omegalpes.actor.operator_actors.consumer_producer_actors.Prosumer (name,  
                                                                    op-  
                                                                    er-  
                                                                    ated_consumption_unit_list,  
                                                                    op-  
                                                                    er-  
                                                                    ated_production_unit_list,  
                                                                    op-  
                                                                    er-  
                                                                    ated_node_list=None,  
                                                                    ver-  
                                                                    bose=True)
```

Bases: *omegalpes.actor.operator_actors.consumer_actors.Consumer, omegalpes.actor.operator_actors.producer_actors.Producer*

Description

Prosumer class inherits from the the class OperatorActor, Consumer and Producer. It enables one to model an actor which is at the same time an energy producer and consumer

```
maximize_conso_prod_match (time,                                obj_operated_consumption_unit_list=None,  
                            obj_operated_production_unit_list=None, weight=1)
```

To create the objective in order to match at each time the consumption with the local production of the prosumer's units (all or part of them).

Parameters

- **obj_operated_consumption_unit_list** – List of consumption units on which the objective will be applied. Might be empty.
- **obj_operated_production_unit_list** – List of production units on which the objective will be applied. Might be empty.
- **weight** – Weight coefficient for the objective

```
maximize_selfconsumption_rate (time,                        obj_operated_production_unit_list=None,  
                                obj_operated_consumption_unit_list=None,  
                                obj_operated_selfconsummed_production_export_list=None,  
                                obj_operated_selfconsummed_production_unit_list=None,  
                                weight=1)
```

To create the objective in order to maximize the selfconsumption rate of the prosumer's units (all or part of them) WHILE maximizing the load matching selfconsummed production is calculated with the export nodes.

Selfconsumption rate = selfconsummed production / total production

Parameters

- **obj_operated_production_unit_list** – List of production units on which the objective will be applied. Might be empty.
- **obj_operated_selfconsummed_production_export_list** – List of production exports from nodes on which the objective will be applied. Might be empty.
- **obj_operated_selfconsummed_production_unit_list** – List of production units on which the objective will be applied. Might be empty.
- **weight** – Weight coefficient for the objective

```
maximize_selfproduction_rate (time, obj_operated_consumption_unit_list=None,
                                obj_operated_production_unit_list=None,
                                obj_operated_selfproduced_consumption_export_list=None,
                                obj_operated_selfproduced_consumption_unit_list=None,
                                weight=1)
```

To create the objective in order to maximize the selfproduction rate of the prosumer's units (all or part of them) WHILE maximizing the load matching selfproduced consumption may required export nodes

Selfproduction rate = selfproduced consumption / total consumption

Parameters

- **obj_operated_consumption_unit_list** – List of consumption units on which the objective will be applied. Might be empty.
- **obj_operated_selfproduced_consumption_export_list** – List of production exports from nodes on which the objective will be applied. Might be empty.
- **obj_operated_selfproduced_consumption_unit_list** – List of production units on which the objective will be applied. Might be empty.
- **weight** – Weight coefficient for the objective

```
class omegalpes.actor.operator_actors.consumer_producer_actors.Supplier (name,
                                                                    op-
                                                                    er-
                                                                    ated_consumption_unit_list,
                                                                    op-
                                                                    er-
                                                                    ated_production_unit_list,
                                                                    ver-
                                                                    bose=True)

Bases: omegalpes.actor.operator_actors.consumer_actors.Consumer, omegalpes.
actor.operator_actors.producer_actors.Producer
```

Description

Supplier class inherits from the the class OperatorActor, Consumer and Producer. It enables one to model a supplier.

Regulator_actors module

This module defines the operator_actor and its scope of responsibility

One constraint is available :

- co2_emission_maximum

```
class omegalpes.actor.regulator_actors.regulator_actors.LocalAuthorities (name)
Bases: omegalpes.actor.regulator_actors.regulator_actors.RegulatorActor
```

Description

LocalAuthorities class inherits from the basic class RegulatorActor. It focuses on local Authorities constraints

```
class omegalpes.actor.regulator_actors.regulator_actors.PublicAuthorities (name)
Bases: omegalpes.actor.regulator_actors.regulator_actors.RegulatorActor
```

Description

PublicAuthorities class inherits from the basic class RegulatorActor. It focuses on local Authorities constraints

```
class omegalpes.actor.regulator_actors.regulator_actors.RegulatorActor (name,
                                                                    ver-
                                                                    bose=True)
```

Bases: *omegalpes.actor.actor.Actor*

Description

RegulatorActor class inherits from the the basic class Actor. It enables one to model an actor who can add constraints on all energy units of the study case.

Attributes

- **name** : name of the actor

co2_emission_maximum (*max_co2, time, cst_production_list*)

To create the actor constraint of a maximum of CO2 emission.

Parameters

- **max_co2** – Minimum of the CO2 emission. May be an int, float or a list with the size of the period study
- **time** – period of the study
- **cst_unit_list** – List of units on which the constraint will be applied.

The **general classes** helps to build the units, the model and to plot the results

2.2.3 general package

Please, have a look to the following general modules

- *Elements module*
- *Core module*
- *Time module*
- *Model module*
- *Input Data module*
- *Output Data module*
- *Plots module*
- *Maths module*

Firstly, the main modules to build an energy optimisation model are presented :

Elements module

This module includes the optimization elements (quantities, constraints and objectives) formulated in LP or MILP

- Quantity : related to the decision variable or parameter
- Constraint : related to the optimization problem constraints

- Objective : related to the objective function

```
class omegalpes.general.optimisation.elements.Constraint (exp,      name='CST0',
                                                         description="",      ac-
                                                         tive=True,          par-
                                                         ent=None)
```

Bases: object

Description

Class that defines a constraint object

Attributes

- name: name of the constraint
- description: a description of the constraint
- active: False = non-active constraint; True = active constraint
- exp: (str) : expression of the constraint
- parent: (unit) : this constraint belongs to this unit

Note: Make sure that all the modifications on Constraints are made before adding the unit to the Model (OptimisationModel.addUnit()).

```
class omegalpes.general.optimisation.elements.DailyDynamicConstraint (exp_t,
                                                                    time,
                                                                    init_time:
                                                                    str      =
                                                                    '00:00',
                                                                    fi-
                                                                    nal_time:
                                                                    str      =
                                                                    '23:00',
                                                                    name='DDCST0',
                                                                    de-
                                                                    scrip-
                                                                    tion='daily
                                                                    dy-
                                                                    namic
                                                                    con-
                                                                    straint',
                                                                    ac-
                                                                    tive=True,
                                                                    par-
                                                                    ent=None)
```

Bases: *omegalpes.general.optimisation.elements.DynamicConstraint*

Description

Class that defines a daily dynamic constraint for a time range

Ex: Constraint applying between 7am and 10:30pm

```
ex_cst = DailyDynamicConstraint(exp_t, time, init_h="7:00", final_h="10:30", name='ex_cst')
```

Attributes

- name (str) : name of the constraint

- `exp_t (str)` : expression of the constraint
- `init_time (str)` : starting time of the constraint in the format:

“HH:MM”, consistent with the `dt` value. - `final_time (str)` : ending time of the constraint in the format: “HH:MM”, consistent with the `dt` value. - `description (str)` : description of the constraint - `active (bool)` : defines if the constraint is active or not - `parent (OptObject)` : parent of the constraint

```
class omegalpes.general.optimisation.elements.DynamicConstraint (exp_t,
                                                                t_range='for
                                                                t in time.I',
                                                                name='DCST0',
                                                                descrip-
                                                                tion='dynamic
                                                                constraint',
                                                                active=True,
                                                                parent=None)
```

Bases: *omegalpes.general.optimisation.elements.Constraint*

Description

Defining a constraint depending on the time. NB : Mandatory for PuLP

```
class omegalpes.general.optimisation.elements.ExtDynConstraint (exp_t,
                                                                t_range='for
                                                                t in time.I',
                                                                name='EDCST0',
                                                                active=True,
                                                                description='Non-
                                                                physical and
                                                                dynamic con-
                                                                straint', par-
                                                                ent=None)
```

Bases: *omegalpes.general.optimisation.elements.DynamicConstraint, omegalpes.general.optimisation.elements.ExternalConstraint*

Description

Defining a constraint both external and dynamic (see: `DynamicConstraint`, `ExternalConstraint`)

```
class omegalpes.general.optimisation.elements.ExternalConstraint (exp,
                                                                name='ExCST0',
                                                                descrip-
                                                                tion=',
                                                                active=True,
                                                                par-
                                                                ent=None)
```

Bases: *omegalpes.general.optimisation.elements.Constraint*

Description

Defining a special type of constraint: the external constraint

- This constraint does not translate a physical constraint
- This constraint defines an external constraint, which could be relaxed

deactivate_constraint ()

An external constraint can be deactivated : - To compare scenarios - To try a less constrained problem

```
class omegalpes.general.optimisation.elements.HourlyDynamicConstraint(exp_t,  
                                                                    time,  
                                                                    init_h:  
                                                                    int =  
                                                                    0, fi-  
                                                                    nal_h:  
                                                                    int =  
                                                                    24,  
                                                                    name='HDCST0',  
                                                                    de-  
                                                                    scrip-  
                                                                    tion='hourly  
                                                                    dy-  
                                                                    namic  
                                                                    con-  
                                                                    straint',  
                                                                    ac-  
                                                                    tive=True,  
                                                                    par-  
                                                                    ent=None)
```

Bases: *omegalpes.general.optimisation.elements.DynamicConstraint*

Description

DEPRECATED: please use DailyDynamicConstraint

Class that defines an dynamic constraint for a time range

Ex: Constraint applying between 7am and 10pm

`ex_cst = HourlyDynamicConstraint(exp_t, time, init_h=7, final_h=22, name='ex_cst')`

Attributes

- `name (str)` : name of the constraint
- `exp_t (str)` : expression of the constraint
- `init_h (int)` : hour of beginning of the constraint [0-23]
- `final_h (int)` : hour of end of the constraint [1-24]
- `description (str)` : description of the constraint
- `active (bool)` : defines if the constraint is active or not
- `parent (OptObject)` : parent of the constraint

```
class omegalpes.general.optimisation.elements.Objective(exp, name='OBJ0', de-  
                                                         scription="", active=True,  
                                                         weight=1, unit='s.u.', par-  
                                                         ent=None)
```

Bases: `object`

Description

Class that defines an optimisation objective

Attributes

- `name (str)` :
- `description (str)` :

- active (bool) :
- exp (str) :
- weight (float) : weighted factor of the objective
- parent (unit)
- unit (str) : unit of the cost expression

Note: Make sure that all the modifications on Objectives are made before adding the unit to the Optimisation-Model, otherwise, it won't be taken into account

```
class omegalpes.general.optimisation.elements.Quantity (name='var0',    opt=True,
                                                    unit='s.u',    vlen=None,
                                                    value=None, description="",
                                                    vtype='Continuous',
                                                    lb=None,  ub=None,  parent=None)
```

Bases: object

Description

Class that defines what is a quantity. A quantity can wether be a decision variable or a parameter, depending on the opt parameter

Attributes

- name (str) : the name of the quantity
- description (str) : a description of the meaning of the quantity
- vtype (PuLP) : the variable type, depending on PuLP
 - LpBinary (binary variable)
 - LpInteger (integer variable)
 - LpContinuous (continuous variable)
- vlen (int) : size of the variable
- unit (str) : unit of the quantity
- opt (binary)
 - True: this is an optimization variable
 - False: this is a constant - a parameter
- value (float, list, dict) : value (unused if opt=True)
- ub, lb : upper and lower bounds
- parent (OptObject) : the quantity belongs to this unit

Note: Make sure that all the modifications on Quantity are made before adding the unit to the Model

get_value()

return the value of the quantity according the type of the value in order to be able to use it easily in print and plot methods: int -> int float -> float list -> list dict -> list ndarray -> list

`get_value_with_date()`

return the values of the quantity associated to a date in a dataframe if the values are a list or a dict (only).

Core module

This module define the main Core object on which the energy units and actors will be based

```
class omegalpes.general.optimisation.core.OptObject (name='U0',          descrip-  
                                                    tion='Optimization    object',  
                                                    verbose=True)
```

Bases: object

Description

OptObject class is used as an “abstract class”, i.e. it defines some general attributes and methods but doesn’t contain variable, constraint nor objective. In the OMEGAAlpes package, all the subsystem models are represented by a unit. A model is then generated adding OptObject to it. Variable, objective and constraints declarations are usually done using the `__init__` method of the OptObject class.

Attributes

- name
- description
- `_quantities_list` : list of the quantities of the OptObject (active or not)
- `_constraints_list` : list of the constraints of the OptObject(active or not)
- `_external_constraints_list` : list of the constraints of the OptObject (active or not)
- `_objectives_list` : list of the objectives of the OptObject (active or not)

Methods

- `__str__`: defines the
- `__repr__`: defines the unit with its name
- `get_constraints_list`
- `get_constraints_name_list`
- `get_external_constraints_list`
- `get_external_constraints_name_list`
- `get_objectives_list`
- `get_objectives_name_list`
- `get_quantities_list`
- `get_quantities_name_list`
- `deactivate_optobject_external_constraints`

Note: The OptObject class shouldn’t be instantiated in a python script, except if you want to create your own model from the beginning. In this case, one should consider creating a new class `NewModel(OptObject)`.

deactivate_optobject_external_constraints (*ext_cst_name_list=None*)

Enable to remove an external constraint linked with an OptObject

Parameters `ext_cst_name_list` – list of external constraint that would be removed

get_constraints_list ()

Get the constraints associated with the unit as a dictionary shape ['constraint_name' , constraint]

get_constraints_name_list ()

Get the names of the constraints associated with the unit

get_external_constraints_list ()

Get the external constraints associated with the unit as a dictionary shape ['constraint_name' , constraint]

get_external_constraints_name_list ()

Get the names of the external constraints associated with the unit

get_objectives_list ()

Get objectives associated with the unit as a dictionary shape ['objective_name' , objective]

get_objectives_name_list ()

Get the names of the objectives associated with the unit

get_quantities_list ()

Get the quantities associated with the unit as a dictionary shape ['quantity_name' , quantity]

get_quantities_name_list ()

Get the names of the quantities associated with the unit

Time module

This module creates the Time object

class `omegalpes.general.time.TimeUnit` (*start='01/01/2018', end=None, periods=None, dt=1*)

Bases: `object`

Description

Class defining the studied time period.

Attributes

- **DATES** : dated list of simulation steps
- **DT** : delta t between values in hours (int or float), i.e. 1/6 will be 10 minutes.
- **LEN** : number of simulation steps (length of DATES)
- **I** : index of time ([0 : LEN])

get_date_for_index (*index*)

Getting a date for a given index

Parameters `index` – int value for the index of the wanted dated, between 0 and LEN (it must be in the studied period)

get_days

Getting days for the studied period

Return `all_days` list of days of the studied period

get_index_for_date (*date='YYYY-MM-DD HH:MM:SS'*)

Getting the index associated with a date

Parameters `date` – date the index of is wanted. Format YYYY-MM-DD HH:MM:SS, must be within the studied period and consistent with the timestep value

get_index_for_date_range (*starting_date*='YYYY-MM-DD HH:MM:SS', *end*=None, *periods*=None)
Getting a list of index for a date range

Parameters

- **starting_date** – starting date of the wanted index
- **end** – ending date of the wanted index
- **periods** – number of periods from the starting_date of the wanted index

Return **index_list** list of indexes for the given dates

get_non_working_dates (*month_range*=range(0, 12), *hour_range*=range(0, 24), *country*='France')

get_non_working_days (*country*='France')

get_working_dates (*month_range*=range(0, 12), *hour_range*=range(0, 24), *country*='France')

get_working_days (*country*='France')

print_studied_period ()

omegalpes.general.time.convert_european_format (*date*)

Converting a date with an european format DD/MM/YYYY into a datetime format YYYY-MM-DD or return

Parameters **date** – date in european format

Returns date in format datetime

Model module

This module enables to fill the optimization model and formulate it in LP or MILP based on the package PuLP (LpProblem)

class **omegalpes.general.optimisation.model.OptimisationModel** (*time*,
name='optimisation_model')

Bases: **pulp.pulp.LpProblem**

Description

This class includes the optimization model formulated in LP or MILP based on the package PuLP (LpProblem)

add_nodes (**nodes*)

Add nodes and all connected units to the model Check that the time is the same for the model and all the units

Parameters **nodes** – EnergyNode

add_nodes_and_actors (**nodes_or_actors*)

Add nodes, actors and all connected units to the model Check that the time is the same for the model and all the units

Parameters **nodes_or_actors** – EnergyNode or Actor type

get_model_constraints_list ()

Gets constraints of the model

get_model_constraints_name_list ()

Gets the names of the constraints of the model

get_model_objectives_list()

Gets objectives of the model

get_model_objectives_name_list()

Gets the names of the objectives of the model

get_model_quantities_list()

Gets quantities of the model

get_model_quantities_name_list()

Gets the names of the quantities of the model

solve_and_update (*solver: pulp.solvers.LpSolver = None*) → None

Solves the optimization model and updates all variables values.

Parameters *solver* (*LpSolver*) – Optimization solver

update_units()

Updates all units values with optimization results

`omegalpes.general.optimisation.model.check_if_unit_could_have_parent(unit)`

Checks if the unit has an associated parent

Parameters *unit* – unit which parents will be checked

`omegalpes.general.optimisation.model.compute_gurobi_IIS(gurobi_exe_path='C:\\gurobi800\\win64\\bin',
opt_model=None,
MPS_model=None)`

Identifies the constraints in a .ilp file

Parameters

- **gurobi_exe_path** – Path to the gurobi solver “gurobi_cl.exe”
- **opt_model** – OptimisationModel to whom compute IIS
- **MPS_model** – name of the mps model

Then, utils methods are developed and are presented in the following module:

Input Data module

This module includes the following utils for input data management

It contains the following methods:

- **select_csv_file_between_dates()** : select data in a .csv file between two dates
- **read_enedis_data_csv_file()** : select and rearrange the data in a .csv file of Enedis (the French Distribution System Operator company), possibly between two dates

`omegalpes.general.utils.input_data.read_enedis_data_csv_file(file_path=None,
start=None,
end=None)`

Rearrange the Enedis data in cvs file in order to have a Dataframe of the following form

DD MM YYYY HH:00 ; a DD MM YYYY HH:30 ; b ...

Parameters

- **file_path** – path of the file to rearrange
- **start** – DD MM YYYY HH:00 : first date which should be considered
- **end** – DD MM YYYY HH:00 : last date which should be considered

Returns df_list: the data as a list

```
omegalpes.general.utils.input_data.resample_data(input_list=None, dt_origin=1.0,
                                                  dt_final=1.0, fill_config='ffill',
                                                  pick_config='mean')
```

Changing data set in a dt_origin time step into data set in a dt_final time step :param input_list: list to be resample (list or dict) :param dt_origin: the time step of the input dataset (in hours) :param dt_final: the wanted time step for the output dataset (in hours) :param fill_config: choose the configuration of filling when dt_origin > dt_final by default: ffill, keeping the same data over the time steps other way: interpolate, taking into account the time steps) :param pick_config: choose the configuration of picking when dt_origin < dt_final by default: “mean” which determines the mean value of the time steps to be reduced :return: output_list: resampled list (pandas Series)

```
omegalpes.general.utils.input_data.select_csv_file_between_dates(file_path=None,
                                                                start='DD/MM/YYYY
                                                                HH:MM',
                                                                end='DD/MM/YYYY
                                                                HH:MM',
                                                                v_cols=[],
                                                                sep=';')
```

Select data in a .csv file between two dates

Parameters

- **file_path** – path of the file to rearrange
- **start** – DD MM YYYY HH:00 : first date which should be considered
- **end** – DD MM YYYY HH:00 : last date which should be considered
- **v_cols** – columns which should be considered

Returns df: a dataframe considering the dates

Output Data module

This module includes the following utils for output data management

It contains the following methods:

- `save_energy_flows()` : Save the optimisation results in a .csv file

```
omegalpes.general.utils.output_data.save_energy_flows(*nodes, file_name=None,
                                                       sep='^t', decimal_sep='.')
Save the optimisation results in a .csv file
```

Parameters

- **nodes** – list of the nodes from which should be collected the data
- **file_name** – name of the file to save the data
- **sep** – separator for the data
- **decimal_sep** – separator for the decimals of the data

Plots module

This module includes the following display utils:

- `plot_node_energetic_flows()` : enables one to plot the energy flows through an EnergyNode

- `plot_energy_mix()` : enables one to plot the energy flows connected to a node
- `plot_quantity()` : enables one to plot easily a Quantity
- `plot_quantity_bar()` : enables one to plot easily a Quantity as a bar
- `sum_quantities_in_quantity()` : enables one to plot several quantities in one once the optimisation is done

`omegalpes.general.utils.plots.plot_energy_mix` (*node*)

`omegalpes.general.utils.plots.plot_node_energetic_flows` (*node*)

Description

This function allows to plot the energy flows through an EnergyNode

The display is realized :

- with histograms for production and storage flow
- with dashed curve for consumption flow

Parameters `node` – EnergyNode

`omegalpes.general.utils.plots.plot_quantity` (*time*, *quantity*, *fig=None*, *ax=None*, *color=None*, *label=None*, *title=None*)

Description

Function that plots a OMEGAAlpes.general.optimisation.elements.Quantity

Parameters

- `time`: TimeUnit for the studied horizon as defined in `general.time`
- `quantity`: OMEGAAlpes.general.optimisation.elements.Quantity
- `fig`: Figure as defined in `matplotlib.pyplot.Figure`
- `ax`: axes as defined in `matplotlib.pyplot.Axes`
- `color`: color of the plot
- `label`: label for the quantity
- `title`: title of the plot

Returns

- `arg1` the `matplotlib.pyplot.Figure` handle object
- `arg2` the `matplotlib.pyplot.Axes` handle object
- `arg3` the `matplotlib.pyplot.Line2D` handle object

`omegalpes.general.utils.plots.plot_quantity_bar` (*time*, *quantity*, *fig=None*, *ax=None*, *color=None*, *label=None*, *title=None*)

Description

Function that plots a OMEGALPES.general.optimisation.elements.Quantity as a bar

Attributes

- `quantity` is the OMEGALPES.general.optimisation.elements.Quantity
- `fig` could be None, a `matplotlib.pyplot.Figure` or `Axes` for multiple plots

Returns

- `arg1` the `matplotlib.pyplot.Figure` handle object

- arg2 the matplotlib.pyplot.Axes handle object
- arg3 the matplotlib.pyplot.Line2D handle object

```
omegalpes.general.utils.plots.sum_quantities_in_quantity(quantities_list=[],  
                                                         tot_quantity_name='sum_quantity')
```

Description

Function that creates a new quantity gathering several values of quantities Should be used in order to plot several quantities in one once the optimisation is done

Attributes

- quantities : a list of Quantities (OMEGALPES.general.optimisation.elements.Quantity)
- tot_quantity_name : string : name of the new quantity

Returns

- tot_quantity : the new quantity created and filled

Maths module

This module includes the following maths utils

It contains the following methods:

- def_abs_value() : Define easily absolute value for quantity

```
omegalpes.general.utils.maths.def_abs_value(quantity, q_min, q_max)
```

Parameters

- **quantity** – Quantity whose absolute value is wanted
- **q_min** – Minimal value of the quantity (negative value)
- **q_max** – Maximal value of the quantity (positive value)

Returns A new Quantity whose values equal absolute values of the initial Quantity

2.3 What's new in version 0.3.0 (February 18, 2020)

2.3.1 Bug fixed

- changing pmin and pmax parameters of VariableEnergyUnits and its derivatives (SeveralEnergyUnit, VariableConsumptionUnit, SeveralConsumptionUnit, VariableProductionUnit, SeveralProductionUnit) into p_min and p_max

2.3.2 New Functionalities

EnergyUnits

- EnergyUnit has “minimize_exergy_destruction” and “minimize_exergy” objectives
- FixedEnergyUnit takes into account Dataframe for power values
- ElectricalConversionUnit created in conversion_units

- ReversibleUnit created in a dedicated package in the energy.units folder. ReversibleUnit is a new type of energy unit that can both produce or consume energy, but not at the same time.
- AssemblyUnits created in the energy_units package as an assembly of one or several production, consumption and/or reversible unit. It is the parent class of both conversion units and reversible units.
- AssemblyUnit has “minimize_exergy_destruction” objective
- ReversibleConversionUnit created in conversion units, enabling reversible power flows (i.e. an electrical transformer). It is an AssemblyUnit of two reversible units, one qualified as *upward* and another *downward*.
- StorageUnit has a new attribute self_disch_t

Exergy

- Exergy module created. Integration of the exergy approach in OMEGAAlpes. With the code of this branch, OMEGAAlpes will be able to quantify thermal and electrical exergy, as well as the destroyed exergy within any production, consumption, storage or conversion unit.

General

- HourlyDynamicConstraint deprecated and changed into DailyDynamicConstraint, now used in set_operating_hours() (that replaced add_operating_hours())

Utils

- Titles as parameters in plot_quantities()
- add function get_value() to get int or list
- add get_value_with_dates() to get a dataframe

2.3.3 Contributors

Lou Morriet Sacha Hodencq Jaume Fito

2.4 OMEGAAlpes Graphical Representation

The energy systems developed in OMEGAAlpes are describes following a specified graph representation.

2.4.1 Energy Unit representation

The energy units are describes as rectangles as presented just below. The graph is adapted considering if the unit is a variable or a fixed energy unit.

A colour may be added to specify the carrier of the energy unit like gas (yellow), thermal (red), electricity (blue).

Conversion units use the former representation inside a green box as multi-carrier energy units. Have a look to the representation for ElectricalToHeat and HeatPump energy units







| Unspecified | Fixed power (input of optimisation) | Variable power (output of optimisation) |
|---|---|---|
|  Production |  Fixed Production |  Variable Production |
|  Consumption |  Fixed Consumption |  Variable Consumption |

Fig. 2: Figure: Energy unit representation










| Gas | Heat | Electricity |
|--|--|--|
|  Production |  Production |  Production |
|  Consumption |  Consumption |  Consumption |
|  Storage |  Storage |  Storage |

Fig. 3: Figure: Specified carrier energy unit representation

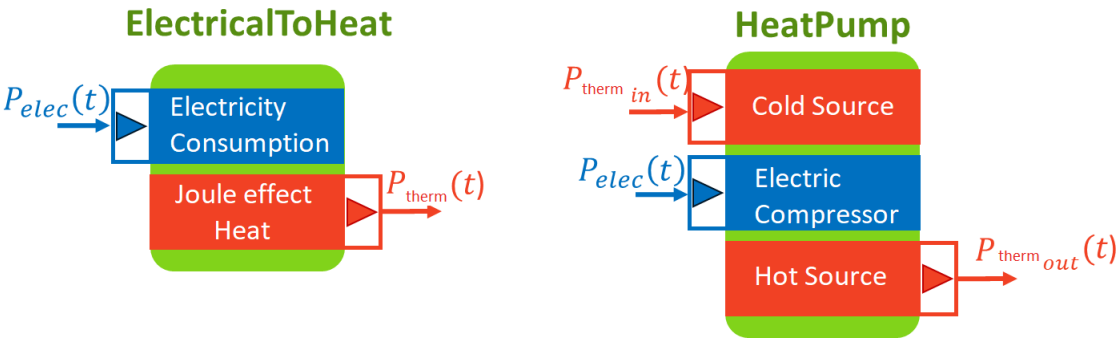


Fig. 4: Figure: Conversion units representation

2.4.2 Representing all the energy unit

In order to link the energy units, energy nodes and arrows should be used. It is possible to highlight the variable which may be optimised by the system or which is interesting for the user.










| | Gas | Heat | Electricity |
|----------------------|---|---|---|
| Power flow |  |  |  |
| Energy Node |  |  |  |
| Variable of interest |  |  |  |

Fig. 5: Figure: Energy Nodes, Flows and Variable of interest representation

Finally, constraints and objectives can be added on the model with the following representation



Fig. 6: Figure: Objectives and Constraints representation

Please, have a look to the examples to see if applications of this graphical representation [OMEGAAlpes Examples Documentation](#)

Note: This graph representation is not used yet as a graphical user interface but we hope that it will be in the near future.

2.5 OMEGAAlpes Examples

Please click on the following link to have a look to OMEGAAlpes examples and study cases: [OMEGAAlpes Examples Documentation](#)

CHAPTER 3

Acknowledgments

Vincent Reinbold - Library For Linear Modeling of Energetic Systems : <https://github.com/ReinboldV>

Mathieu Brugeron

This work has been partially supported by the [CDP Eco-SESA](#) receiving fund from the French National Research Agency in the framework of the “Investissements d’avenir” program (ANR-15-IDEX-02) and the VALocal project (CNRS Interdisciplinary Mission and INSIS)

O

`omegalpes.actor.actor`, 35
`omegalpes.actor.operator_actors.consumer_actors`,
36
`omegalpes.actor.operator_actors.consumer_producer_actors`,
41
`omegalpes.actor.operator_actors.operator_actors`,
36
`omegalpes.actor.operator_actors.producer_actors`,
38
`omegalpes.actor.regulator_actors.regulator_actors`,
42
`omegalpes.energy.buildings.thermal`, 31
`omegalpes.energy.energy_nodes`, 29
`omegalpes.energy.exergy`, 33
`omegalpes.energy.io.poles`, 34
`omegalpes.energy.units.consumption_units`,
14
`omegalpes.energy.units.conversion_units`,
24
`omegalpes.energy.units.energy_units`, 7
`omegalpes.energy.units.production_units`,
19
`omegalpes.energy.units.reversible_units`,
29
`omegalpes.energy.units.storage_units`,
27
`omegalpes.general.optimisation.core`, 48
`omegalpes.general.optimisation.elements`,
43
`omegalpes.general.optimisation.model`,
50
`omegalpes.general.time`, 49
`omegalpes.general.utils.input_data`, 51
`omegalpes.general.utils.maths`, 54
`omegalpes.general.utils.output_data`, 52
`omegalpes.general.utils.plots`, 52

A

Actor (class in *omegalpes.actor.actor*), 35
 add_availability() (method), 9
 add_co2_emissions() (method), 9
 add_connected_energy_unit() (method), 30
 add_external_constraint() (method), 35
 add_external_dynamic_constraint() (method), 35
 add_max_ramp_down() (method), 9
 add_max_ramp_up() (method), 9
 add_min_time_off() (method), 9
 add_min_time_on() (method), 9
 add_nodes() (method), 50
 add_nodes_and_actors() (method), 50
 add_objective() (method), 35
 add_operating_cost() (method), 10
 add_operating_time_range() (method), 10
 add_pole() (method), 30
 add_starting_cost() (method), 10
 AssemblyUnit (class in *omegalpes.energy.units.energy_units*), 8
 calc_Am() (in module *omegalpes.energy.buildings.thermal*), 32
 calc_Aop_bel() (in module *omegalpes.energy.buildings.thermal*), 32
 calc_Aop_sup() (in module *omegalpes.energy.buildings.thermal*), 32
 calc_cm() (in module *omegalpes.energy.buildings.thermal*), 33
 calc_Hd() (in module *omegalpes.energy.buildings.thermal*), 32
 calc_Hg() (in module *omegalpes.energy.buildings.thermal*), 32
 calc_Htr_op() (in module *omegalpes.energy.buildings.thermal*), 32
 calc_I_rad_linearization_coef() (in module *omegalpes.energy.buildings.thermal*), 32
 calc_I_sol() (in module *omegalpes.energy.buildings.thermal*), 32
 calc_skytemp() (in module *omegalpes.energy.buildings.thermal*), 33
 calc_sky() (in module *omegalpes.energy.buildings.thermal*), 33
 check_if_unit_could_have_parent() (in module *omegalpes.general.optimisation.model*), 51
 co2_emission_maximum() (method), 43
 compute_gurobi_IIS() (in module *omegalpes.general.optimisation.model*), 51

C

connect_units() (*omegalpes.energy.energy_nodes.EnergyNode* (class in *omegalpes.energy.energy_nodes*), 29
method), 30

Constraint (class in *EnergyUnit* (class in *omegalpes.general.optimisation.elements*), 44
omegalpes.energy.units.energy_units), 9

Consumer (class in *omegalpes.actor.operator_actors.consumer_actors*, 37
EnergyNode), 34

ConsumptionUnit (class in *export_to_node()* (*omegalpes.energy.energy_nodes.EnergyNode*
omegalpes.energy.units.consumption_units), 14 method), 30

ConversionUnit (class in *ExtDynConstraint* (class in *omegalpes.general.optimisation.elements*), 24
omegalpes.energy.units.conversion_units), 45

convert_european_format() (in module *ExternalConstraint* (class in *omegalpes.general.optimisation.elements*),
omegalpes.general.time), 50

create_export() (*omegalpes.energy.energy_nodes.EnergyNode* 45
method), 30

F

D

DailyDynamicConstraint (class in *omegalpes.energy.units.consumption_units*), 15
omegalpes.general.optimisation.elements, 44

deactivate_constraint() (*omegalpes.general.optimisation.elements.ExternalConstraint* (class in *omegalpes.energy.units.production_units*),
method), 45

deactivate_optobject_external_constraint() (*omegalpes.general.optimisation.core.OptObject*
FlowPole (class in *omegalpes.energy.io.poles*), 34
method), 48

G

def_abs_value() (in module *get_Cm_Af()* (in module *omegalpes.energy.buildings.thermal*), 33
omegalpes.general.utils.maths), 54

DynamicConstraint (class in *get_connected_energy_units* (*omegalpes.energy.energy_nodes.EnergyNode*
omegalpes.general.optimisation.elements), 45 attribute), 30

E

ElectricalConversionUnit (class in *get_constraints_list()* (*omegalpes.general.optimisation.core.OptObject*
omegalpes.energy.units.conversion_units), 25 method), 49

ElectricalExergy (class in *get_constraints_name_list()* (*omegalpes.general.optimisation.core.OptObject*
omegalpes.energy.exergy), 34 method), 49

ElectricalToThermalConversionUnit (class in *get_date_for_index()* (*omegalpes.general.time.TimeUnit* method), 49
omegalpes.energy.units.conversion_units), 25

energy_consumption_maximum() (*omegalpes.actor.operator_actors.consumer_actors.Consumer* (class in *omegalpes.actor.operator_actors.consumer_actors*), 37
method), 37

energy_consumption_minimum() (*omegalpes.actor.operator_actors.consumer_actors.Consumer* (class in *omegalpes.actor.operator_actors.consumer_actors*), 37
method), 37

energy_production_maximum() (*omegalpes.actor.operator_actors.producer_actors.Producer* (class in *omegalpes.actor.operator_actors.producer_actors*), 39
method), 39

energy_production_minimum() (*omegalpes.actor.operator_actors.producer_actors.Producer* (class in *omegalpes.actor.operator_actors.producer_actors*), 39
method), 39

get_exports() (*omegalpes.energy.energy_nodes.EnergyNode* (class in *omegalpes.energy.energy_nodes*), 29
attribute), 30

get_external_constraints_list() (*omegalpes.general.optimisation.core.OptObject* (class in *omegalpes.general.optimisation.core*), 48
method), 49

get_external_constraints_name_list() (*omegalpes.general.optimisation.core.OptObject* (class in *omegalpes.general.optimisation.core*), 48
method), 49

get_flows() (*omegalpes.energy.energy_nodes.EnergyNode* (class in *omegalpes.energy.energy_nodes*), 29
attribute), 30

get_produces() (*omegalpes.energy.energy_nodes.EnergyNode* (class in *omegalpes.energy.energy_nodes*), 29
attribute), 30

[get_index_for_date\(\)](#) (*omegalpes.general.time.TimeUnit* method), 49
[get_index_for_date_range\(\)](#) (*omegalpes.general.time.TimeUnit* method), 49
[get_model_constraints_list\(\)](#) (*omegalpes.general.optimisation.model.OptimisationModel* method), 50
[get_model_constraints_name_list\(\)](#) (*omegalpes.general.optimisation.model.OptimisationModel* method), 50
[get_model_objectives_list\(\)](#) (*omegalpes.general.optimisation.model.OptimisationModel* method), 30
[get_model_objectives_name_list\(\)](#) (*omegalpes.general.optimisation.model.OptimisationModel* method), 51
[get_model_quantities_list\(\)](#) (*omegalpes.general.optimisation.model.OptimisationModel* method), 51
[get_model_quantities_name_list\(\)](#) (*omegalpes.general.optimisation.model.OptimisationModel* method), 51
[get_non_working_dates\(\)](#) (*omegalpes.general.time.TimeUnit* method), 50
[get_non_working_days\(\)](#) (*omegalpes.general.time.TimeUnit* method), 50
[get_objectives_list\(\)](#) (*omegalpes.general.optimisation.core.OptObject* method), 49
[get_objectives_name_list\(\)](#) (*omegalpes.general.optimisation.core.OptObject* method), 49
[get_poles\(\)](#) (*omegalpes.energy.energy_nodes.EnergyNode* attribute), 30
[get_quantities_list\(\)](#) (*omegalpes.general.optimisation.core.OptObject* method), 49
[get_quantities_name_list\(\)](#) (*omegalpes.general.optimisation.core.OptObject* method), 49
[get_value\(\)](#) (*omegalpes.general.optimisation.elements.Quantity* method), 47
[get_value_with_date\(\)](#) (*omegalpes.general.optimisation.elements.Quantity* method), 47
[get_working_dates\(\)](#) (*omegalpes.general.time.TimeUnit* method), 50
[get_working_days\(\)](#) (*omegalpes.general.time.TimeUnit* method), 50

H

[HeatingLoad](#) (class in *omegalpes.energy.buildings.thermal*), 31

[HeatPump](#) (class in *omegalpes.energy.units.conversion_units*), 26
[HourlyDynamicConstraint](#) (class in *omegalpes.general.optimisation.elements*), 45
[import_from_node\(\)](#) (*omegalpes.energy.energy_nodes.EnergyNode* method), 30
[is_export_flow\(\)](#) (*omegalpes.energy.energy_nodes.EnergyNode* method), 30
[is_import_flow\(\)](#) (*omegalpes.energy.energy_nodes.EnergyNode* method), 31
[LocalAuthorities](#) (class in *omegalpes.actor.regulator_actors.regulator_actors*), 42
[lookup_effective_mass_area_factor\(\)](#) (in module *omegalpes.energy.buildings.thermal*), 33

M

[maximize_conso_prod_match\(\)](#) (*omegalpes.actor.operator_actors.consumer_producer_actors.Producer* method), 41
[maximize_consumption\(\)](#) (*omegalpes.actor.operator_actors.consumer_actors.Consumer* method), 37
[maximize_consumption\(\)](#) (*omegalpes.energy.units.consumption_units.ConsumptionUnit* method), 15
[maximize_production\(\)](#) (*omegalpes.actor.operator_actors.producer_actors.Producer* method), 39
[maximize_production\(\)](#) (*omegalpes.energy.units.production_units.ProductionUnit* method), 21
[maximize_selfconsumption_rate\(\)](#) (*omegalpes.actor.operator_actors.consumer_producer_actors.Producer* method), 41
[maximize_selfproduction_rate\(\)](#) (*omegalpes.actor.operator_actors.consumer_producer_actors.Producer* method), 41
[maximize_thermal_comfort\(\)](#) (*omegalpes.energy.buildings.thermal.HeatingLoad* method), 31
[minimize_capacity\(\)](#) (*omegalpes.energy.units.storage_units.StorageUnit* method), 28
[minimize_co2_consumption\(\)](#) (*omegalpes.actor.operator_actors.consumer_actors.Consumer* method), 37

| | | |
|--|--|--------------------------|
| <code>minimize_co2_emissions()</code> | <code>(omegalpes.actor.operator_actors.producer_actors.Producer</code> | <code>method), 40</code> |
| <code>minimize_co2_emissions()</code> | <code>(omegalpes.energy.units.energy_units.EnergyUnit</code> | <code>method), 10</code> |
| <code>minimize_consumption()</code> | <code>(omegalpes.actor.operator_actors.consumer_actors.Consumer</code> | <code>method), 37</code> |
| <code>minimize_consumption()</code> | <code>(omegalpes.energy.units.consumption_units.ConsumptionUnit</code> | <code>method), 15</code> |
| <code>minimize_consumption_cost()</code> | <code>(omegalpes.actor.operator_actors.consumer_producer</code> | <code>method), 37</code> |
| <code>minimize_consumption_cost()</code> | <code>(omegalpes.energy.units.consumption_units.ConsumptionUnit</code> | <code>method), 15</code> |
| <code>minimize_costs()</code> | <code>(omegalpes.actor.operator_actors.producer_actors.Producer</code> | <code>method), 39</code> |
| <code>minimize_costs()</code> | <code>(omegalpes.energy.units.energy_units.EnergyUnit</code> | <code>method), 10</code> |
| <code>minimize_energy()</code> | <code>(omegalpes.energy.units.energy_units.EnergyUnit</code> | <code>method), 10</code> |
| <code>minimize_exergy()</code> | <code>(omegalpes.energy.units.energy_units.EnergyUnit</code> | <code>method), 10</code> |
| <code>minimize_exergy_destruction()</code> | <code>(omegalpes.energy.units.energy_units.AssemblyUnit</code> | <code>method), 9</code> |
| <code>minimize_exergy_destruction()</code> | <code>(omegalpes.energy.units.energy_units.EnergyUnit</code> | <code>method), 10</code> |
| <code>minimize_operating_cost()</code> | <code>(omegalpes.actor.operator_actors.producer_actors.Producer</code> | <code>method), 39</code> |
| <code>minimize_operating_cost()</code> | <code>(omegalpes.energy.units.energy_units.EnergyUnit</code> | <code>method), 10</code> |
| <code>minimize_production()</code> | <code>(omegalpes.actor.operator_actors.producer_actors.Producer</code> | <code>method), 40</code> |
| <code>minimize_production()</code> | <code>(omegalpes.energy.units.production_units.ProductionUnit</code> | <code>method), 21</code> |
| <code>minimize_starting_cost()</code> | <code>(omegalpes.actor.operator_actors.producer_actors.Producer</code> | <code>method), 40</code> |
| <code>minimize_starting_cost()</code> | <code>(omegalpes.energy.units.energy_units.EnergyUnit</code> | <code>method), 10</code> |
| <code>minimize_time_of_use()</code> | <code>(omegalpes.actor.operator_actors.producer_actors.Producer</code> | <code>method), 36</code> |

OptimisationModel (class in *resample_data()* (in module *omegalpes.general.optimisation.model*), 50
 OptObject (class in *ReversibleConversionUnit* (class in *omegalpes.energy.units.conversion_units*), 26
P
 plot_energy_mix() (in module *omegalpes.general.utils.plots*), 53
 plot_node_energetic_flows() (in module *omegalpes.general.utils.plots*), 53
 plot_quantity() (in module *omegalpes.general.utils.plots*), 53
 plot_quantity_bar() (in module *omegalpes.general.utils.plots*), 53
 power_consumption_maximum() (in module *omegalpes.actor.operator_actors.consumer_actors.Consumer* method), 38
 power_consumption_minimum() (in module *omegalpes.actor.operator_actors.consumer_actors.Consumer* method), 38
 power_production_maximum() (in module *omegalpes.actor.operator_actors.producer_actors.Producer* method), 40
 power_production_minimum() (in module *omegalpes.actor.operator_actors.producer_actors.Producer* method), 40
 print_studied_period() (in module *omegalpes.general.time.TimeUnit* method), 50
 Producer (class in *omegalpes.actor.operator_actors.producer_actors*), 39
 ProductionUnit (class in *omegalpes.energy.units.production_units*), 20
 Prosumer (class in *omegalpes.actor.operator_actors.consumer_producer_actors*), 41
 PublicAuthorities (class in *omegalpes.actor.regulator_actors.regulator_actors*), 42
Q
 Quantity (class in *omegalpes.general.optimisation.elements*), 47
R
 RCNetwork_1 (class in *omegalpes.energy.buildings.thermal*), 31
 read_enedis_data_csv_file() (in module *omegalpes.general.utils.input_data*), 51
 RegulatorActor (class in *omegalpes.actor.regulator_actors.regulator_actors*), 43
 remove_external_constraints() (in module *omegalpes.actor.actor.Actor* method), 36
 ReversibleUnit (class in *omegalpes.energy.units.reversible_units*), 29
 ReversibleConversionUnit (class in *omegalpes.energy.units.conversion_units*), 26
 save_energy_flows() (in module *omegalpes.general.utils.output_data*), 52
 SawtoothEnergyUnit (class in *omegalpes.energy.units.energy_units*), 11
 select_csv_file_between_dates() (in module *omegalpes.general.utils.input_data*), 52
 set_energy_limits_on_time_period() (in module *omegalpes.energy.units.energy_units.EnergyUnit* method), 11
 set_operating_time_range() (in module *omegalpes.energy.units.energy_units.EnergyUnit* method), 11
 set_power_balance() (in module *omegalpes.energy.energy_nodes.EnergyNode* method), 31
 SeveralConsumptionUnit (class in *omegalpes.energy.units.consumption_units*), 15
 SeveralEnergyUnit (class in *omegalpes.energy.units.energy_units*), 12
 SeveralImaginaryConsumptionUnit (class in *omegalpes.energy.units.consumption_units*), 16
 SeveralImaginaryProductionUnit (class in *omegalpes.energy.units.production_units*), 21
 SeveralProductionUnit (class in *omegalpes.energy.units.production_units*), 22
 ShiftableConsumptionUnit (class in *omegalpes.energy.units.consumption_units*), 17
 ShiftableEnergyUnit (class in *omegalpes.energy.units.energy_units*), 12
 ShiftableProductionUnit (class in *omegalpes.energy.units.production_units*), 22
 solve_and_update() (in module *omegalpes.general.optimisation.model.OptimisationModel* method), 51
 split_heating_and_cooling() (in module *omegalpes.energy.buildings.thermal.ThermalZone* method), 31
 SquareConsumptionUnit (class in *omegalpes.energy.units.consumption_units*), 18
 SquareEnergyUnit (class in *omegalpes.energy.units.energy_units*), 13
 SquareProductionUnit (class in *omegalpes.energy.units.production_units*), 22

omegalpes.energy.units.production_units),
[23](#)
StorageUnit (class in *omegalpes.energy.units.storage_units*), [27](#)
sum_quantities_in_quantity() (in module *omegalpes.general.utils.plots*), [54](#)
Supplier (class in *omegalpes.actor.operator_actors.consumer_producer_actors*),
[42](#)

T

ThermalExergy (class in *omegalpes.energy.exergy*),
[34](#)
ThermalZone (class in *omegalpes.energy.buildings.thermal*), [31](#)
ThermoclineStorage (class in *omegalpes.energy.units.storage_units*), [28](#)
TimeUnit (class in *omegalpes.general.time*), [49](#)
TriangleEnergyUnit (class in *omegalpes.energy.units.energy_units*), [13](#)

U

update_units() (*omegalpes.general.optimisation.model.OptimisationModel*
method), [51](#)

V

VariableConsumptionUnit (class in *omegalpes.energy.units.consumption_units*), [18](#)
VariableEnergyUnit (class in *omegalpes.energy.units.energy_units*), [13](#)
VariableProductionUnit (class in *omegalpes.energy.units.production_units*),
[23](#)

W

write_linerazation_exp() (in module *omegalpes.energy.buildings.thermal*), [33](#)

Z

ZEA_RCNetwork_1 (class in *omegalpes.energy.buildings.thermal*), [31](#)